

A

alin

(B) FL

Fran

Fale

F

5 Ma

e li

F

f

ः ः



by NSHAMA



T

F

F

F

T

F

Ē

F

F

Ho

TT

T

The

1-44

1

T

T

1

F

i

F

F

F

F

F

F

Τ

T

T

- interation

F

11

L

F

F

F

T

Π

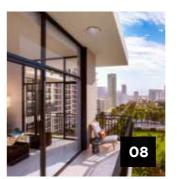
T



CONTENTS

TOWN SQUARE DUBAI

04 The Master Plan 06 Town Square Dubai 08 A Contemporary Living





RAWDA APARTMENTS

- 10 About RAWDA 12 Interior & Exterior
- 14 Lifestyle & Facilities







The Master Plan

Town Square Dubai



Town Square Facts

















Size Equals 10 km Nature to 11 Football Pitches

28,000 m2 of Green Area Cycling Paths Trail Network

3.4 km2

Reel Cinema

Central Park of over 50,000 m2

154,000 m2 of Parks

Vida Hotel



Over 600



8000 m2 Retail Outlets Basketball Courts & Skate Parks



6 km Jogging Trails


Town Square Dubai

offers you a rare opportunity to live in one of the finest and most exclusive new developments in Dubai. Surrounded by areas of secluded private parkland, all apartments and townhouses are designed to offer a peerless level of specification and spacious accommodation.

The beautifully designed apartments and townhouses range in size, style and elegance and are accessed via private gated driveways.

A contemporary living restaurants and leisure amenities.

The community is complimented by private gardens and other residential facilities, landscaped public spaces, local shops,



Rawda

is situated in a prime park-side location, consisting of four residential apartment buildings with views over Town Square Park, the courtyard and main Town Square Boulevard.

In the Courtyard areas residents will have access to swimming pools, children's pools, play areas and a gym.

Interior

Rawda gives high priority to its interiors with a number of energy efficiency innovations in place to help make the best use of natural resources and lower your cost of living.



Exterior

Rawda's exteriors are anything but ordinary.

The green landscapes around Rawda provides a year-round colour for residents and passersby. It is far more than a development with a myriad of restaurants, shops and cultural venues on your doorstep.

You will also enjoy a range of private amenities and services that speak to every area of the modern urban lifestyle.





Lifestyle

Every Day Is a Silver Lining


Town Square Dubai, is a highly desirable residential community in proximity to Sheikh Zayed Road and Sheikh Mohammed Bin Zayed Road, enabling you to live in comfort and style while enjoying all the city has to offer.

Facilities

There's No Time to Waste!

With a unique lifestyle that offers the best of Dubai's leisure facilities indoor while simultaneously embracing Mother Nature.

From swimming pools, sun decks, children's play areas, gym and retail venues, these compliment Rawda's unique living experience all year round.









ONE BEDROOM UNIT TYPE 1A

AREA	MIN	MAX
SUITE	50.90 Sq.m / 547.88 Sq.ft	51.46 Sq.m / 553.91 Sq.ft
BALCONY	5.60 Sq.m / 60.28 Sq.ft	64.52 Sq.m / 694.49 Sq.ft
TOTAL BUILT-UP AREA	56.50 Sq.m / 608.16 Sq.ft	115.56 Sq.m / 1,243.88 Sq.ft



*Balcony sizes vary

ONE BEDROOM UNIT TYPE 1B

AREA	MIN	MAX
SUITE	56.51 Sq.m / 608.27 Sq.ft	56.51 Sq.m / 608.27 Sq.ft
BALCONY	6.15 Sq.m / 66.20 Sq.ft	49.48 Sq.m / 532.60 Sq.ft
TOTAL BUILT-UP AREA	62.66 Sq.m / 674.47 Sq.ft	105.99 Sq.m / 1,140.87 Sq.ft



*Balcony sizes vary

Disclaimer

- 1. All room dimensions are in metric and measured to structural elements and exclude wall finishes and construction tolerances.
- 2. All dimensions have been provided by our consultant architects.
- 3. All materials, dimensions, drawings features and amenities are approximate at the time of printing.
- 4. Actual area may vary from stated area and unit direction may vary from unit to unit. Drawings not to scale E&EO. The developer reserves the right to make revisions to the floor plans and any features, materials, dimensions, drawings and amenities mentioned in this brochure without notice.

Disclaimer

1. All room dimensions are in metric and measured to structural elements and exclude wall finishes and construction tolerances. 2. All dimensions have been provided by our consultant architects.

All materials, dimensions, drawings features and amenities are approximate at the time of printing.
Actual area may vary from stated area and unit direction may vary from unit to unit. Drawings not to scale E&EO. The developer reserves the right to make revisions to the floor plans and any features, materials, dimensions, drawings and amenities mentioned in this brochure without notice.









TWO BEDROOM UNIT TYPE 2A

AREA	MIN	MAX
SUITE	77.85 Sq.m / 837.97 Sq.ft	79.71 Sq.m / 857.99 Sq.ft
BALCONY	6.10 Sq.m / 65.66 Sq.ft	149.10 Sq.m / 1,604.90 Sq.ft
TOTAL BUILT-UP AREA	84.13 Sq.m / 905.57 Sq.ft	227.99 Sq.m / 2,454.06 Sq.ft



*Balcony sizes vary

TWO BEDROOM UNIT TYPE 2B

AREA	MIN	MAX
SUITE	76.58 Sq.m / 824.30 Sq.ft	76.58 Sq.m / 824.30 Sq.ft
BALCONY	6.70 Sq.m / 72.12 Sq.ft	64.49 Sq.m / 694.16 Sq.ft
TOTAL BUILT-UP AREA	83.28 Sq.m / 896.42 Sq.ft	141.07 Sq.m / 1,518.46 Sq.ft



Disclaimer

- 1. All room dimensions are in metric and measured to structural elements and exclude wall finishes and construction tolerances.
- 2. All dimensions have been provided by our consultant architects.
- 3. All materials, dimensions, drawings features and amenities are approximate at the time of printing.
- 4. Actual area may vary from stated area and unit direction may vary from unit to unit. Drawings not to scale E&EO. The developer reserves the right to make revisions to the floor plans and any features, materials, dimensions, drawings and amenities mentioned in this brochure without notice.

Disclaimer

1. All room dimensions are in metric and measured to structural elements and exclude wall finishes and construction tolerances. 2. All dimensions have been provided by our consultant architects.

All materials, dimensions, drawings features and amenities are approximate at the time of printing.
Actual area may vary from stated area and unit direction may vary from unit to unit. Drawings not to scale E&EO. The developer reserves the right to make revisions to the floor plans and any features, materials, dimensions, drawings and amenities mentioned in this brochure without notice.



*Balcony sizes vary







THREE BEDROOM UNIT TYPE 3A

AREA	MIN	MAX
SUITE	123.10 Sq.m / 1,325.04 Sq.ft	123.27 Sq.m / 1326.87 Sq.ft
BALCONY	16.64 Sq.m / 179.11 Sq.ft	63.13 Sq.m / 679.53 Sq.ft
TOTAL BUILT-UP AREA	139.81 Sq.m / 1,504.90 Sq.ft	186.30 Sq.m / 2,005.32 Sq.ft



*Balcony sizes vary

THREE BEDROOM UNIT TYPE 3B

AREA	MIN	MAX
SUITE	121.25 Sq.m / 1305.12 Sq.ft	122.95 Sq.m / 1323.42 Sq.ft
BALCONY	7.16 Sq.m / 77.07 Sq.ft	212.29 Sq.m / 2285.07 Sq.ft
TOTAL BUILT-UP AREA	130.06 Sq.m / 1399.95 Sq.ft	333.54 Sq.m / 3,590.19 Sq.ft



Disclaimer

1. All room dimensions are in metric and measured to structural elements and exclude wall finishes and construction tolerances.

2. All dimensions have been provided by our consultant architects.

3. All materials, dimensions, drawings features and amenities are approximate at the time of printing.

4. Actual area may vary from stated area and unit direction may vary from unit to unit. Drawings not to scale E&EO. The developer reserves the right to make revisions to the floor plans and any features, materials, dimensions, drawings and amenities mentioned in this brochure without notice.

Disclaimer

1. All room dimensions are in metric and measured to structural elements and exclude wall finishes and construction tolerances. 2. All dimensions have been provided by our consultant architects.

3. All materials, dimensions, drawings features and amenities are approximate at the time of printing. 4. Actual area may vary from stated area and unit direction may vary from unit to unit. Drawings not to scale E&EO. The developer reserves the right to make revisions to the floor plans and any features, materials, dimensions, drawings and amenities mentioned in this brochure without notice.



*Balcony sizes vary



RAWDA APARTMENTS





by NSHAMA

T

T

T



800-NSHAMA (674262) NSHAMA Sales Centre, Mohammed bin Rashid Boulevard, Downtown Dubai, UAE NSHAMA.AE



CONTACT DETAILS



Head Office

Tel: 02 205 2999 Tel: 600 548 200 P.O.BOX 109537, Abu Dhabi, UAE Abu Dhabi Al Muhairy Centre, M Level Al Khalidiyah, Abu Dhabi, United Arab Emirates

www.propertyshopinvestment.com info@psinv.net



Al Reem Island Office

Amaya Tower, G Floor, Al Reem Island, Shams Abu Dhabi, United Arab Emirates