

03	04
ABOUT EMAAR	DESTINATION

06

AMENITIES

PROJECT OVERVIEW	LOCATION	INTERIOR DESIGN
18	20	90

FLOOR PLANS

09

Η

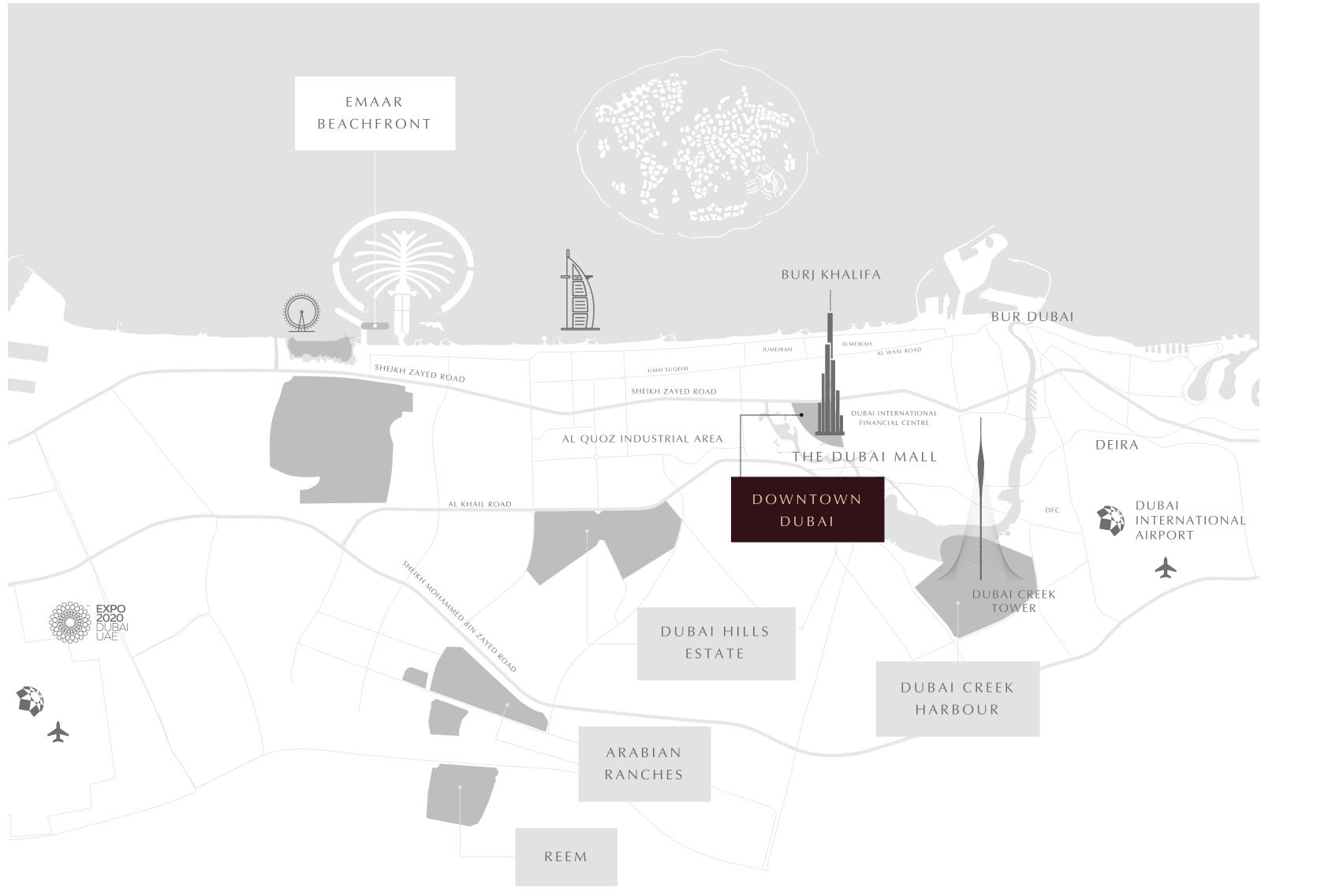
CONTACT US



Emaar Properties is one of the world's most valuable and admired real estate development companies. With proven competencies in real estate, retail, hospitality and leisure, Emaar shapes new lifestyles with a focus on design excellence, build quality and timely delivery.



Emaar's flagship project, Downtown Dubai spills over a bustling, cosmopolitan 2 square kilometres; home to the world's tallest tower, the world's largest retail & entertainment destination and the world's tallest performing fountain. The vibrant area's latest addition is The Opera District, the only cultural and entertainment hub of its magnitude in the region. Providing the ultimate metropolitan lifestyle abounding with world-class landmarks, entertainment and glamour, Downtown Dubai is a



BURJ

KHALIFA

tallest building

The world's

THE

DUBAI MALL

The world's largest retail

& entertainment destination

THE DUBAI

FOUNTAIN

The world's largest choreographed fountain system

BURJ KHALIFA

LAKE

30-acre man-made lake

THE DUBAI

 $\begin{array}{c} OPERA \\ \\ \textbf{2000 seat multi-format venue} \end{array}$

SOUK AL BAHAR

Luxury Arabian market

10 MINUTES

to Dubai

International Airport

5 MINUTES

to Dubai International

Financial Centre (DIFC)



DOWNTOWN LIFESTYLE, BUT GRANDER

From the heart of The Opera District, a new 78-story icon rises.

One of the highest residential towers in Downtown Dubai,

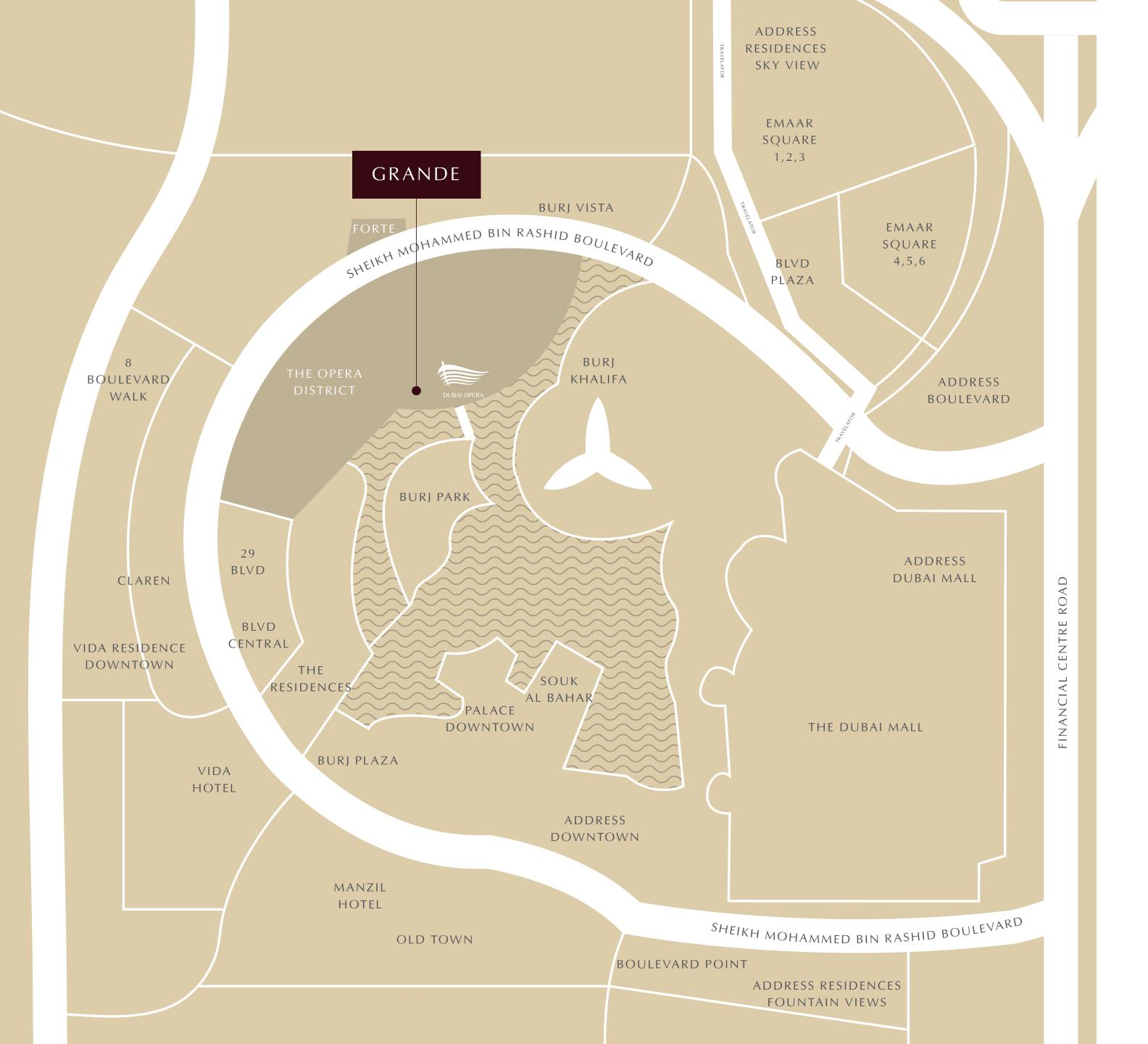
Grande offers 1, 2, 3 and 4 bedroom apartments, a not-to-miss investment opportunity given the high demand for property in Downtown Dubai.

WHERE LIFE ALWAYS HITS A HIGH NOTE





Sweeping vistas of Burj Khalifa and Dubai's world-beating landmarks are only the beginning of a true grandiose lifestyle at Grande. Imagine waking up to 'front-row' views of the dancing Dubai Fountains. Or having uninterrupted views of the glistening Arabian Gulf from the vertiginous 78th floor.



ANEWICON OF THE OPERA DISTRICT

Grande sits at the epicentre of The Opera District, a cultural and lifestyle hub brimming with luxury hotels, parks and promenades.


The iconic tower rises proudly alongside Dubai Opera, a radiant 2000-seat multi-format performing arts theatre styled on the classic wooden dhows.






BRIGHT AND
CONTEMPORARY
INTERIORS

The living room space is adorned with floor-to-ceiling windows to maximise the spellbinding vistas. Splashes of pine green and dark wood add gravitas to the ethereal living space.





A MODERN LUXE DESIGN

The Grande kitchen is proof that style and practicality can coexist.

Floor-to-ceiling windows and all-white countertops ensure an abundance of natural light. Bronze accents and marble backsplash perfectly complement the outside glamour.






A SANCTUARY WITH ENVIABLE VIEWS

The master bedroom combines mesmerising views of Downtown

Dubai with a relaxing space in which to escape the bustle of the

outside world. Crisp, clean lines frame a homely setting that is

the last word in contemporary luxury.





THE SPA-LIKE LUXURY YOU DESERVE


After a day of high entertainment at The Opera District, change your tune to one of revitalising serenity in your sleek, beautifully conceived bathroom. Classic lines, superior finishing and a calming colour scheme imbue a sense of order and well-being.





MAKE A 'GRANDE'
ENTRANCE

The 'Grande' experience begins right at the reception. A picture of a welcoming atmosphere, the lobby also doubles as a vibrant socialising zone for the residents.





AMENITIES FOR PICTURE-PERFECT FAMILY MOMENTS

Relax in the podium-level infinity pool beside an expansive deck opening onto the prime views of The Dubai Fountain. Enjoy a state-of-the-art fitness centre and a health club as well as a kids' playground and barbeque areas all year long.





LEGENDARY ENTERTAINMENT AS A WAY OF LIFE

An entertainment destination with everything from the event-filled Dubai Opera and action-packed Dubai Mall, to the many charms of Souk Al Bahar and vibrant Sheikh Mohammad bin Rashid Boulevard, Downtown Dubai is designed for those who want to live life to the full and in legendary surroundings.

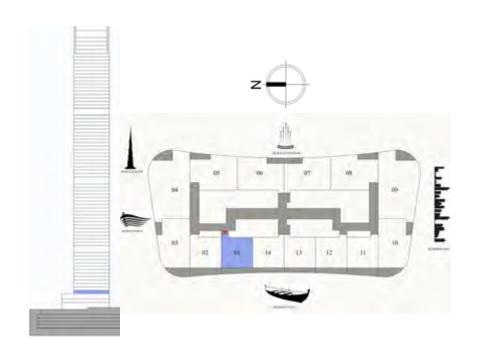




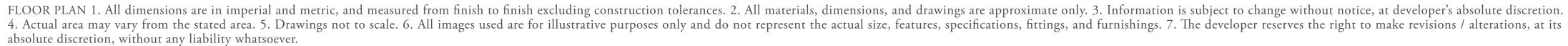
LEVEL 3

1 BEDROOM

SUITE AREA	721.18 SQ.FT.	67.0 SQ.M.
BALCONY AREA	109.36 SQ.FT.	10.16 SQ.M.
TOTAL AREA	830.54 SQ.FT.	77.16 SQ.M.







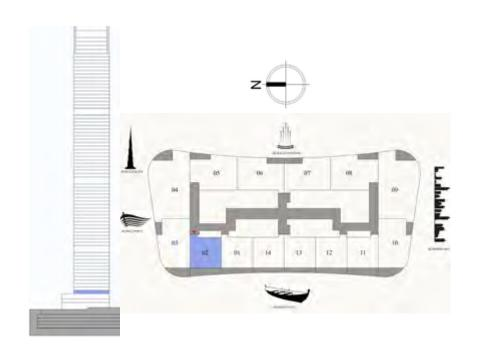




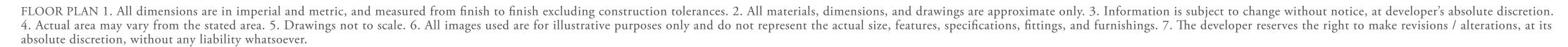
LEVEL 3

1 BEDROOM

SUITE AREA	725.49 SQ.FT.	67.40 SQ.M.
BALCONY AREA	147.47 SQ.FT.	13.7 SQ.M.
TOTAL AREA	872.96 SQ.FT.	81.10 SQ.M.







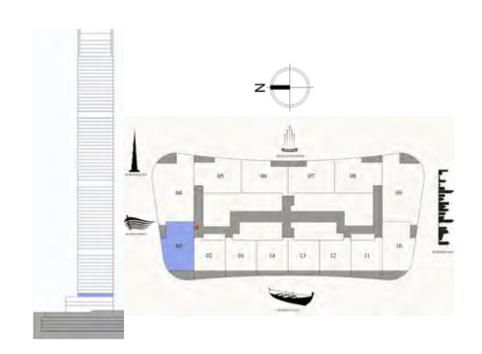




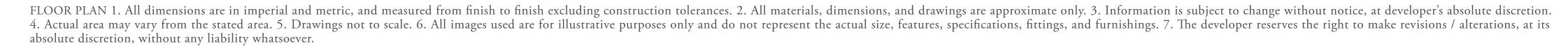
LEVEL 3

2 BEDROOM

SUITE AREA	1083.28 SQ.FT.	100.64 SQ.M.
BALCONY AREA	161.89 SQ.FT.	15.04 SQ.M.
TOTAL AREA	1245.17 SQ.FT.	115.68 SQ.M.







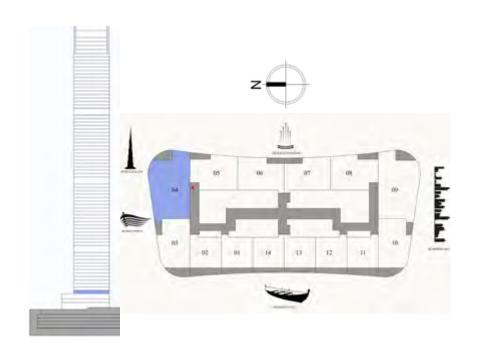




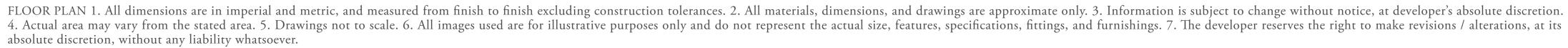
LEVEL 3

3 BEDROOM

SUITE AREA	1756.67 SQ.FT.	163.20 SQ.M.
BALCONY AREA	104.73 SQ.FT.	9.73 SQ.M.
TOTAL AREA	1861.40 SQ.FT.	172.93 SQ.M.







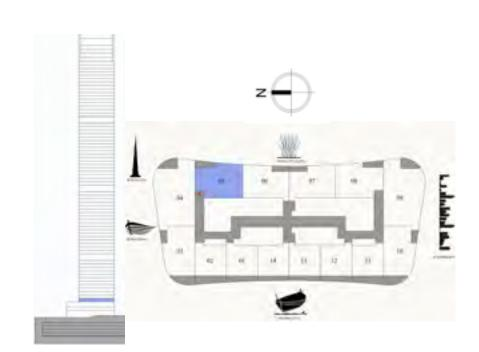


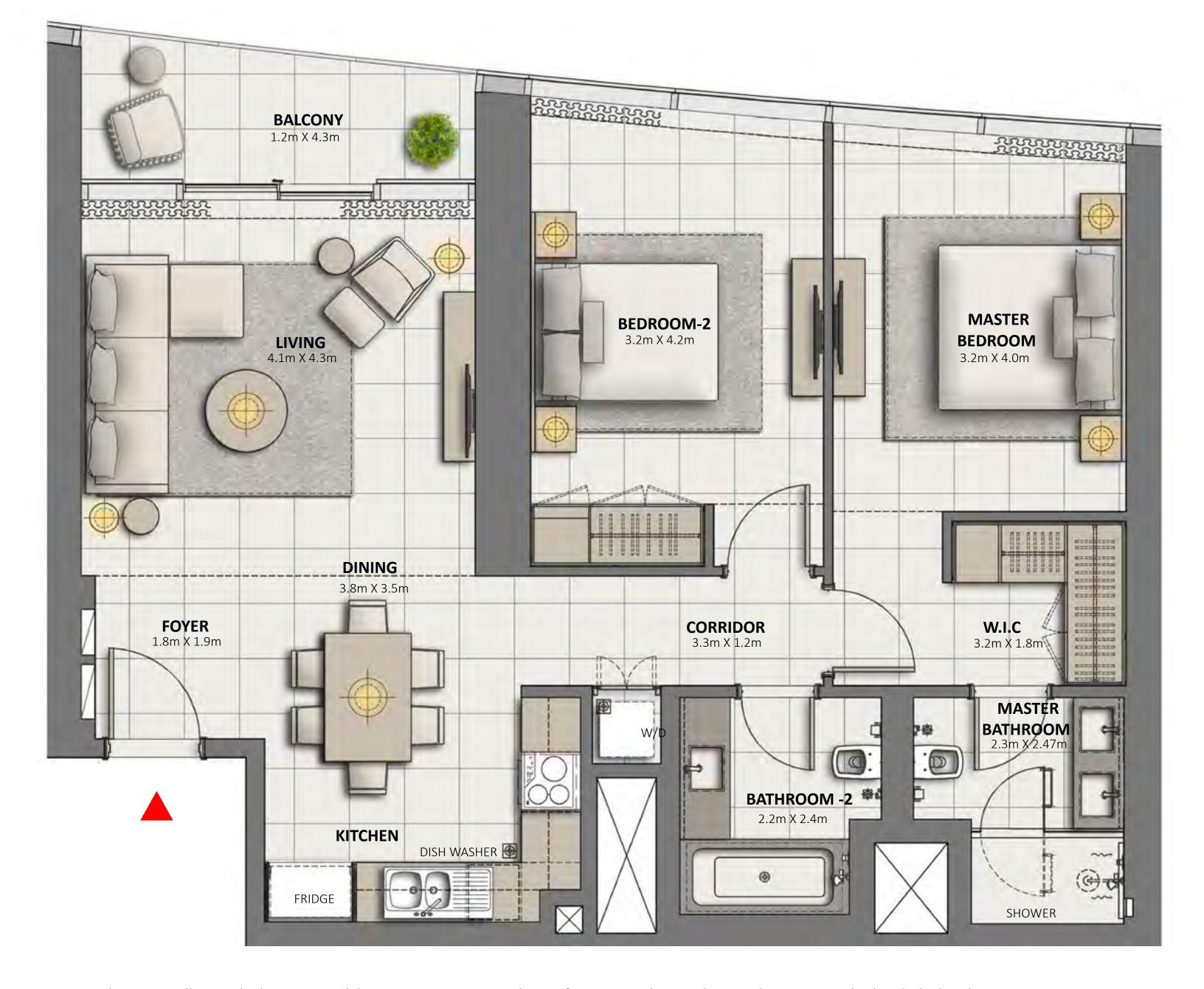


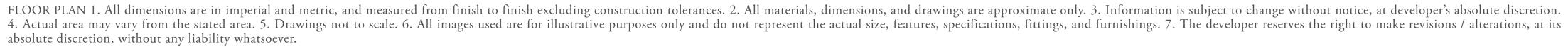
LEVEL 3

2 BEDROOM

SUITE AREA	1124.29 SQ.FT.	104.45 SQ.M.
BALCONY AREA	67.60 SQ.FT.	6.28 SQ.M.
TOTAL AREA	1191.89 SQ.FT.	110.73 SQ.M.







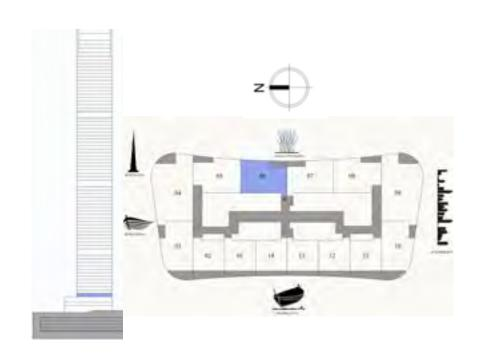




LEVEL 3

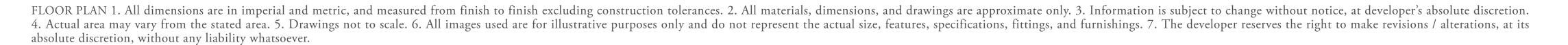
2 BEDROOM

SUITE AREA	1071.98 SQ.FT.	99.59 SQ.M.
BALCONY AREA	65.12 SQ.FT.	6.05 SQ.M.
TOTAL AREA	1137.10 SQ.FT.	105.64 SQ.M.









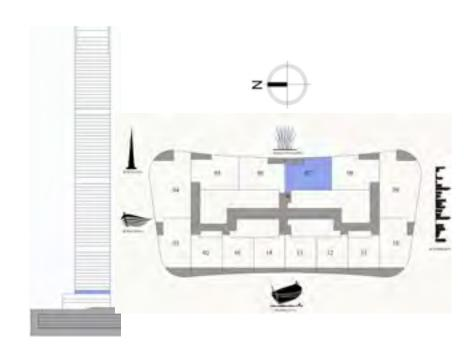




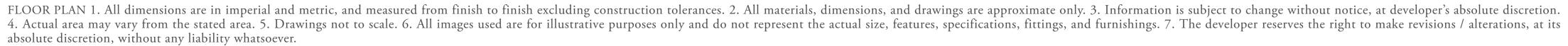
LEVEL 3

2 BEDROOM

SUITE AREA	1071.98 SQ.FT.	99.59 SQ.M.
BALCONY AREA	65.12 SQ.FT.	6.05 SQ.M.
TOTAL AREA	1137.10 SO.FT.	105.64 SO.M.







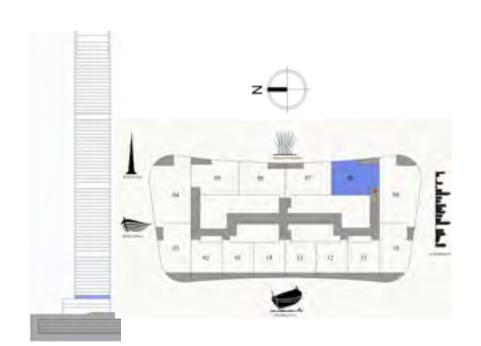




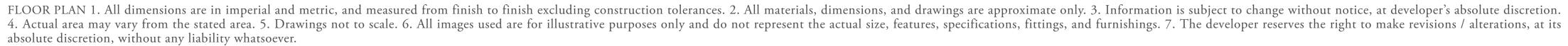
LEVEL 3

2 BEDROOM

SUITE AREA	1124.29 SQ.FT.	104.45 SQ.M.
BALCONY AREA	67.60 SQ.FT.	6.28 SQ.M.
TOTAL AREA	1191.89 SQ.FT.	110.73 SQ.M.







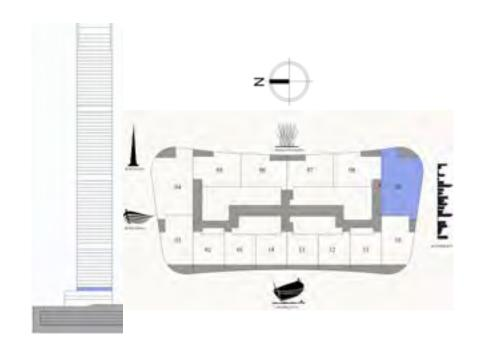




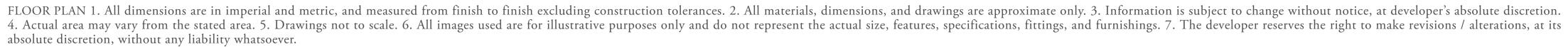
LEVEL 3

3 BEDROOM

SUITE AREA	1756.67 SQ.FT.	163.20 SQ.M.
BALCONY AREA	104.73 SQ.FT.	9.73 SQ.M.
TOTAL AREA	1861.40 SQ.FT.	172.93 SQ.M.







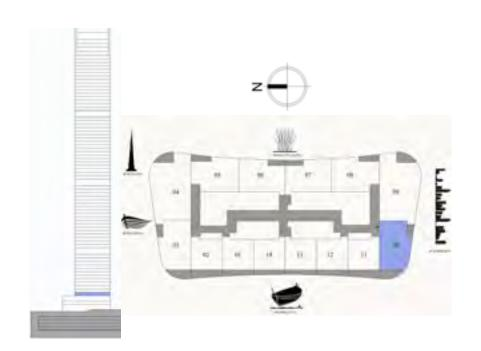




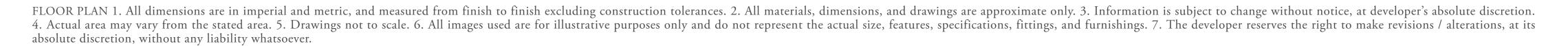
LEVEL 3

2 BEDROOM

SUITE AREA	1083.28 SQ.FT.	100.64 SQ.M.
BALCONY AREA	161.89 SQ.FT.	15.04 SQ.M.
TOTAL AREA	1245.17 SQ.FT.	115.68 SQ.M.







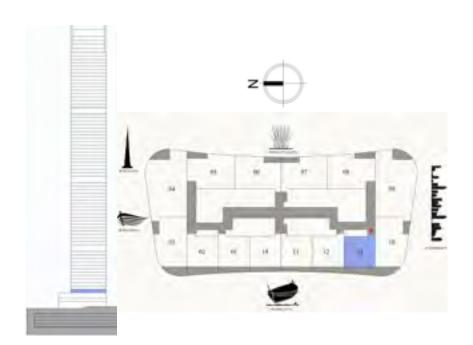




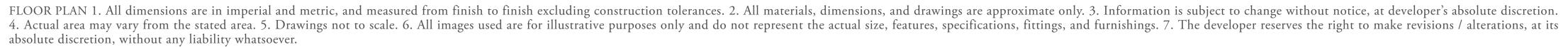
LEVEL 3

1 BEDROOM

SUITE AREA	725.49 SQ.FT.	67.40 SQ.M.
BALCONY AREA	147.47 SQ.FT.	13.7 SQ.M.
TOTAL AREA	872.96 SQ.FT.	81.10 SQ.M.







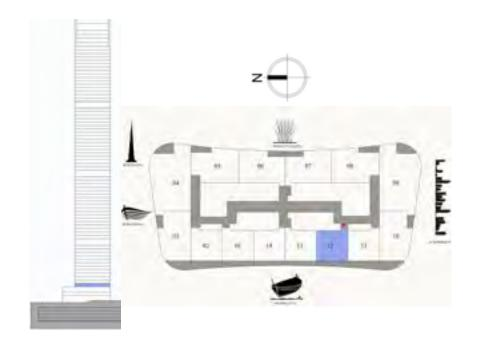





LEVEL 3

1 BEDROOM

SUITE A	REA	721.18 SQ.FT.	67.0 SQ.M.
BALCONY	' AREA	109.36 SQ.FT.	10.16 SQ.M.
TOTAL A	AREA	830.54 SQ.FT.	77.16 SQ.M.







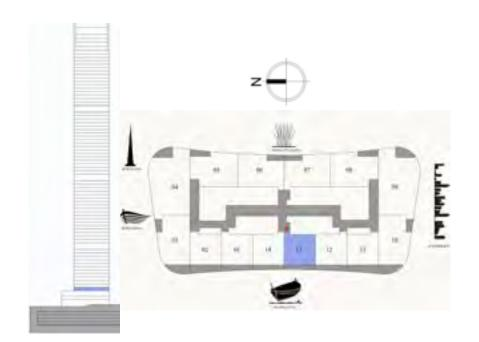




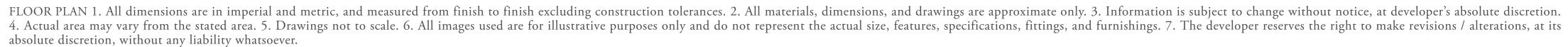
LEVEL 3

1 BEDROOM

SUITE AREA	721.18 SQ.FT.	67.0 SQ.M.
BALCONY AREA	85.47 SQ.FT.	7.94 SQ.M.
TOTAL AREA	806.65 SQ.FT.	74.94 SQ.M.







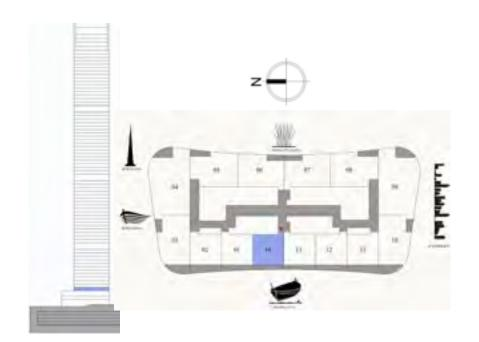




LEVEL 3

1 BEDROOM

SUITE AREA	721.18 SQ.FT.	67.0 SQ.M.
BALCONY AREA	85.47 SQ.FT.	7.94 SQ.M.
TOTAL AREA	806.65 SQ.FT.	74.94 SQ.M.





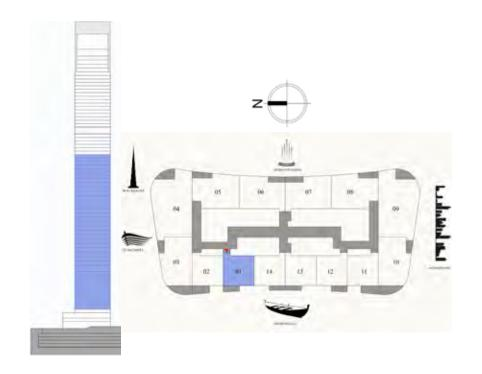


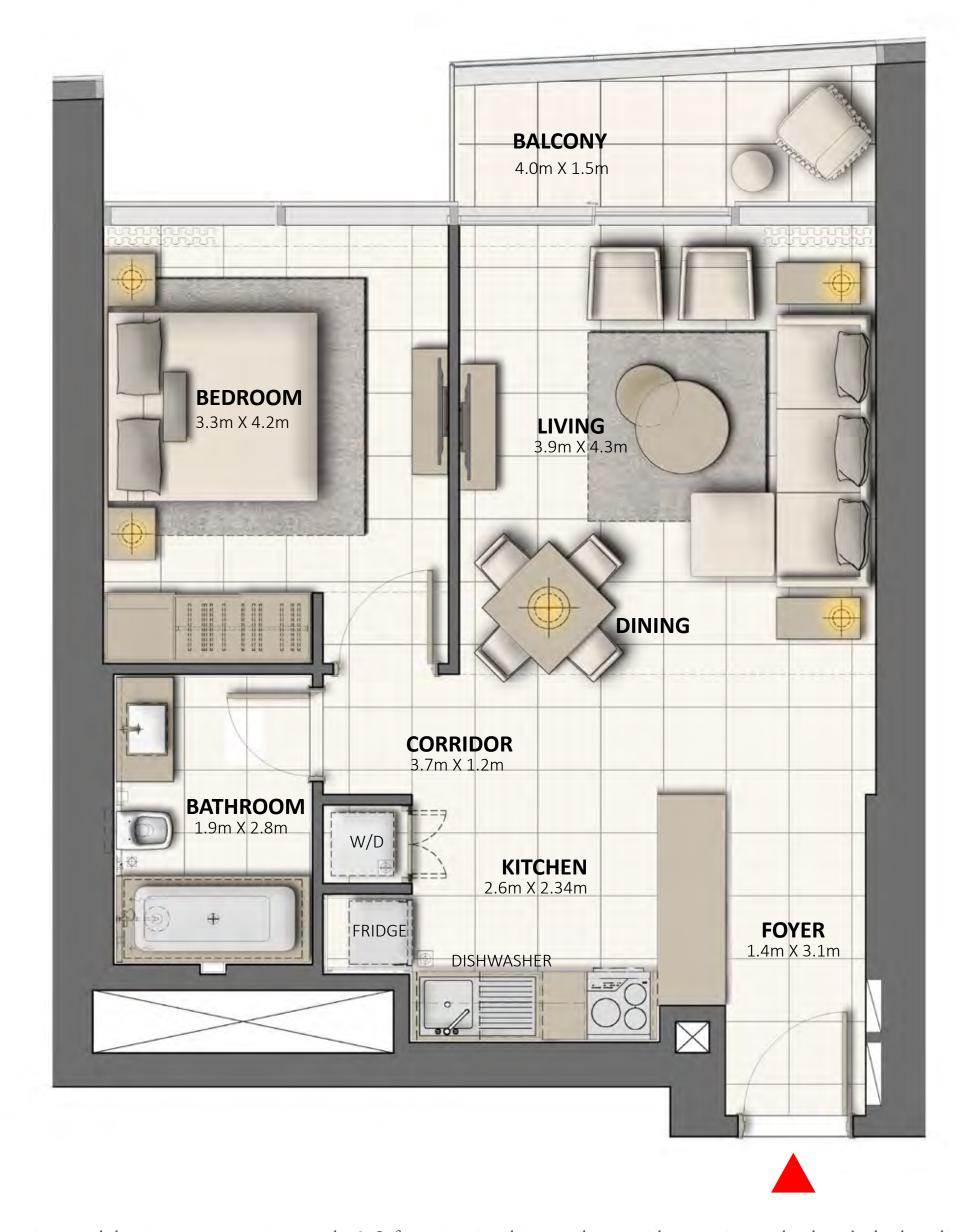


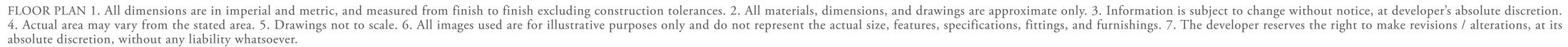
LEVEL 4-52

1 BEDROOM

SUITE AREA	721.18 SQ.FT.	67.0 SQ.M.
BALCONY AREA	63.18 SQ.FT.	5.87 SQ.M.
TOTAL AREA	784.36 SQ.FT.	72.87 SQ.M.







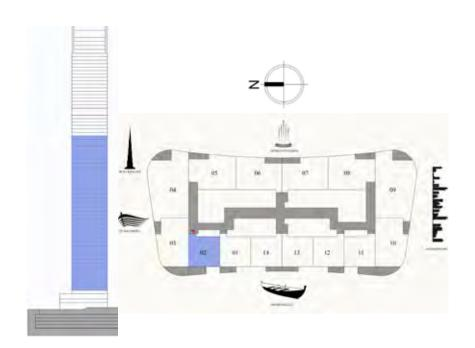




LEVEL 4-52

1 BEDROOM

SUITE AREA	725.49 SQ.FT.	67.40 SQ.M.
BALCONY AREA	86.22 SQ.FT.	8.01 SQ.M.
TOTAL AREA	811.71 SQ.FT.	75.41 SQ.M.



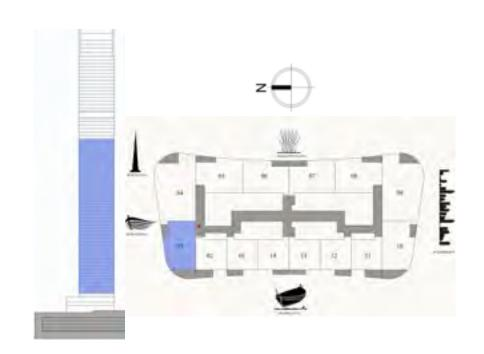




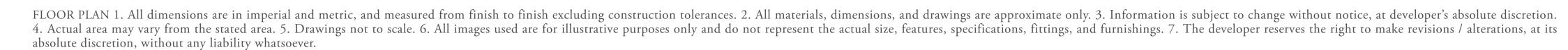
LEVEL 4-52

2 BEDROOM

SUITE AREA	1083.28 SQ.FT.	100.64 SQ.M.
BALCONY AREA	161.89 SQ.FT.	15.04 SQ.M.
TOTAL AREA	1245.17 SQ.FT.	115.68 SQ.M.







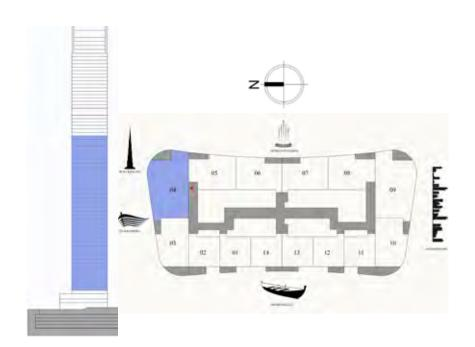




LEVEL 4-52

3 BEDROOM

SUITE AREA	1756.67 SQ.FT.	163.20 SQ.M.
BALCONY AREA	104.73 SQ.FT.	9.73 SQ.M.
TOTAL AREA	1861.40 SQ.FT.	172.93 SQ.M.



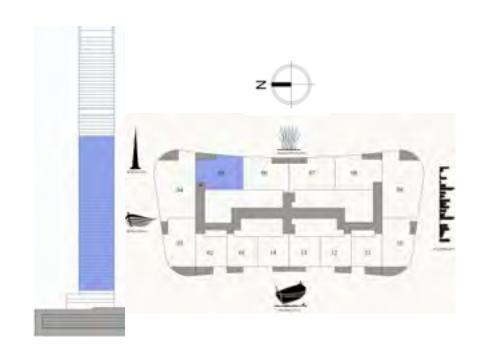


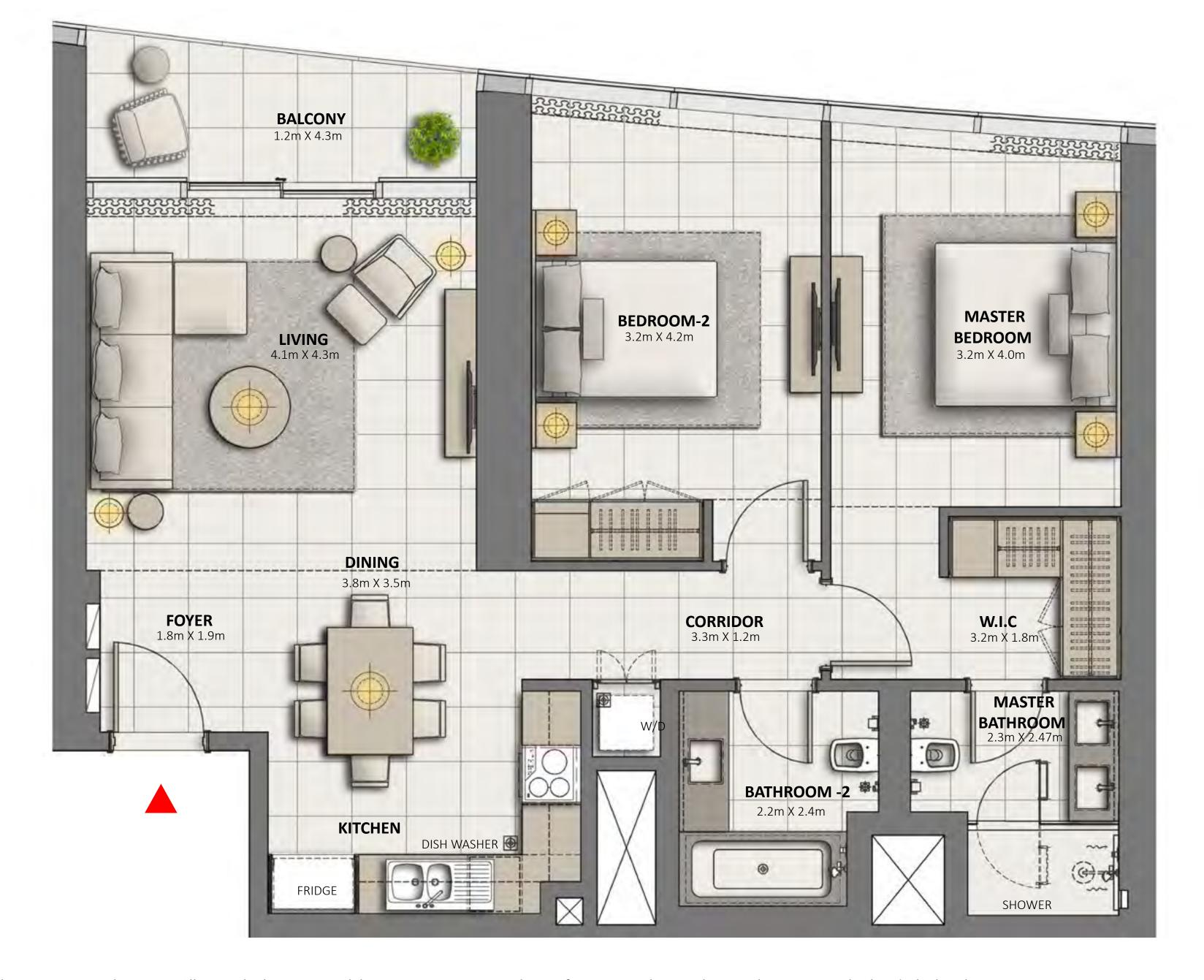


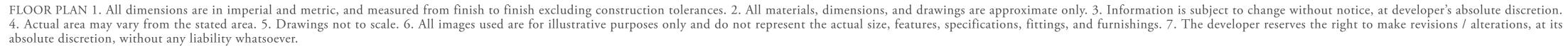
LEVEL 4-52

2 BEDROOM

SUITE AREA	1124.29 SQ.FT.	104.45 SQ.M.
BALCONY AREA	67.60 SQ.FT.	6.28 SQ.M.
TOTAL AREA	1191.89 SQ.FT.	110.73 SQ.M.







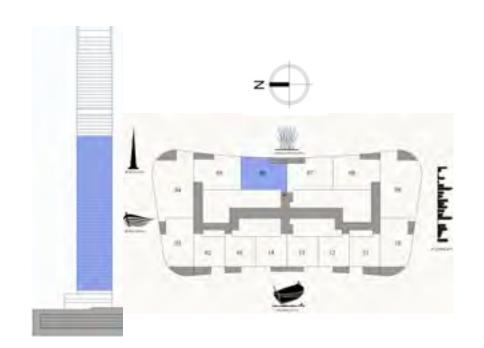


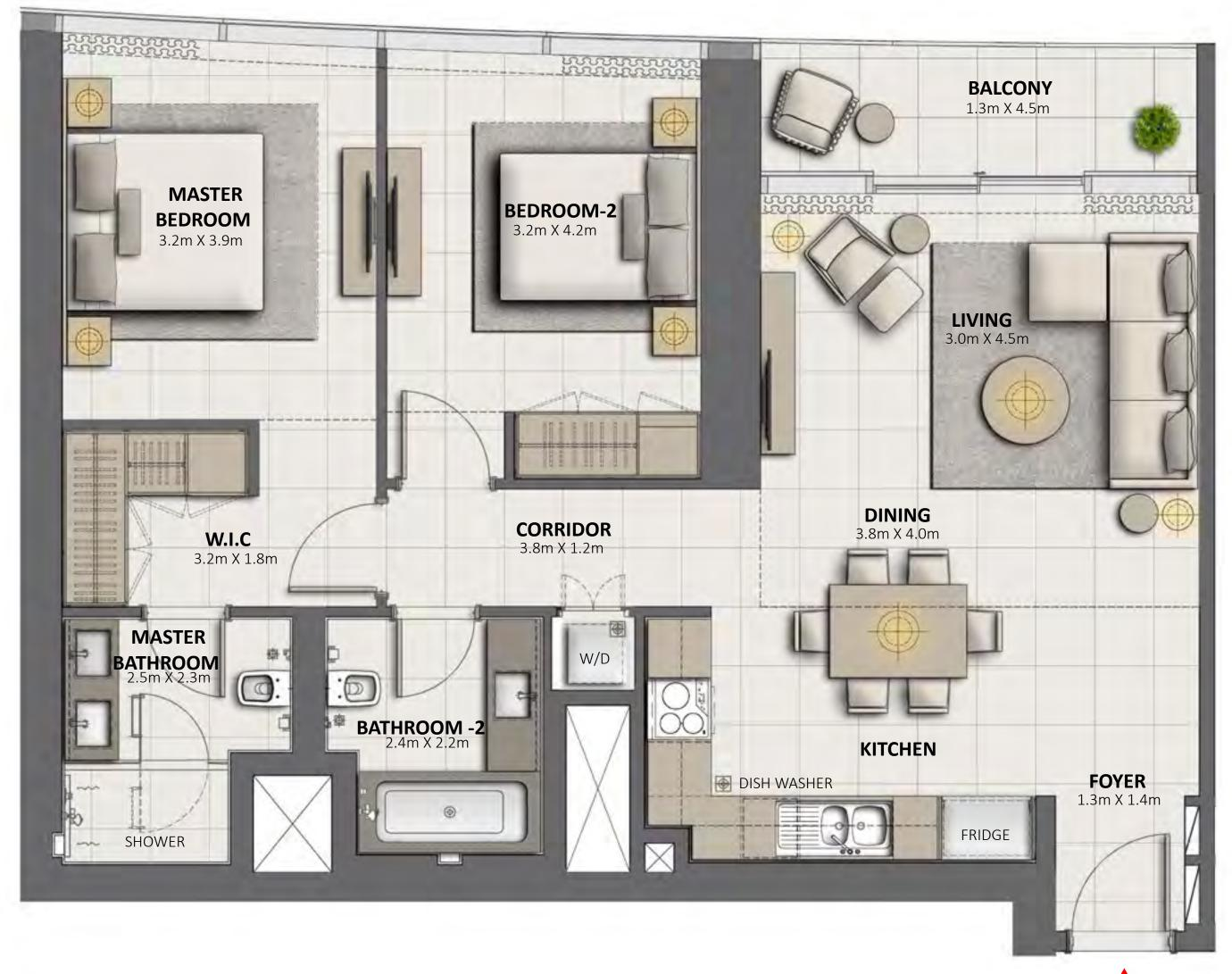


LEVEL 4-52

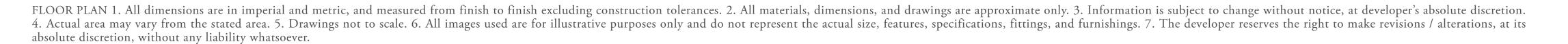
2 BEDROOM

SUITE AREA	1071.98 SQ.FT.	99.59 SQ.M.
BALCONY AREA	65.12 SQ.FT.	6.05 SQ.M.
TOTAL AREA	1137.10 SQ.FT.	105.64 SQ.M.









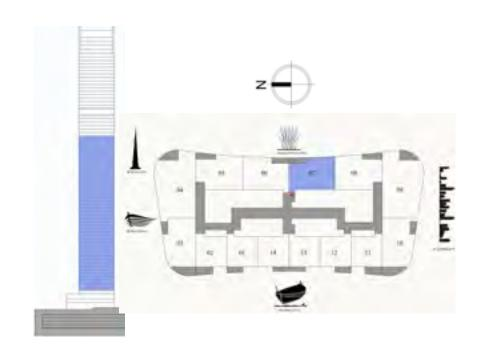




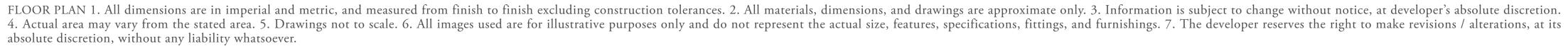
LEVEL 4-52

2 BEDROOM

SUITE AREA	1071.98 SQ.FT.	99.59 SQ.M.
BALCONY AREA	65.12 SQ.FT.	6.05 SQ.M.
TOTAL AREA	1137.10 SQ.FT.	105.64 SQ.M.





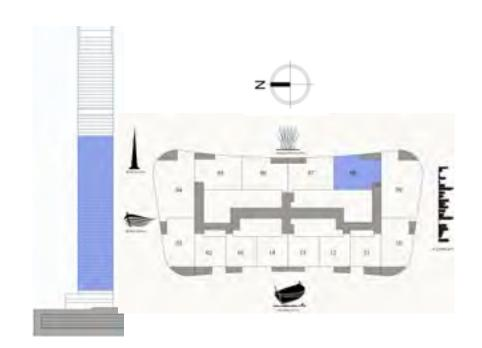




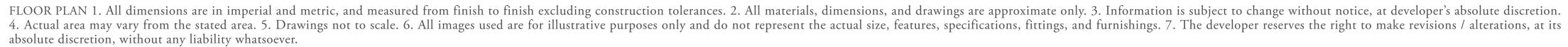
LEVEL 4-52

2 BEDROOM

SUITE AREA	1124.29 SQ.FT.	104.45 SQ.M.
BALCONY AREA	67.60 SQ.FT.	6.28 SQ.M.
TOTAL AREA	1191.89 SQ.FT.	110.73 SQ.M.







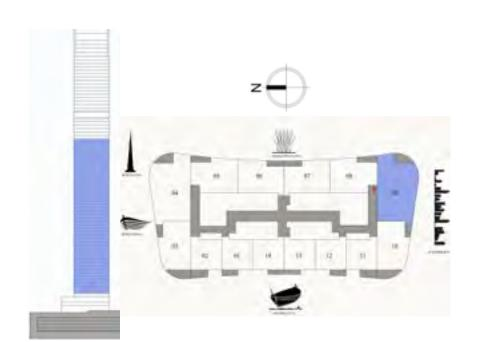




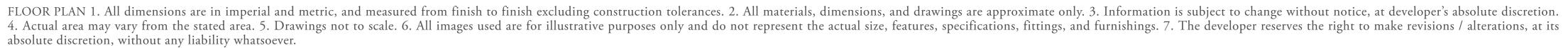
LEVEL 4-52

3 BEDROOM

SUITE AREA	1756.67 SQ.FT.	163.20 SQ.M.
BALCONY AREA	104.73 SQ.FT.	9.73 SQ.M.
TOTAL AREA	1861.40 SQ.FT.	172.93 SQ.M.







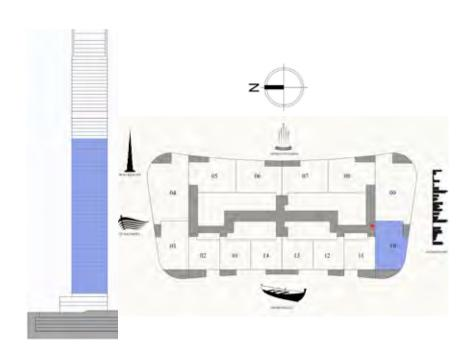




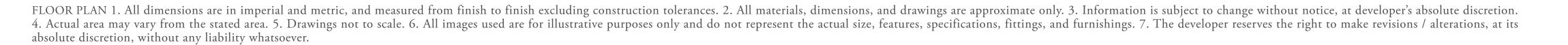
LEVEL 4-52

2 BEDROOM

SUITE AREA	1083.28 SQ.FT.	100.64 SQ.M.
BALCONY AREA	161.89 SQ.FT.	15.04 SQ.M.
TOTAL AREA	1245.17 SQ.FT.	115.68 SQ.M.







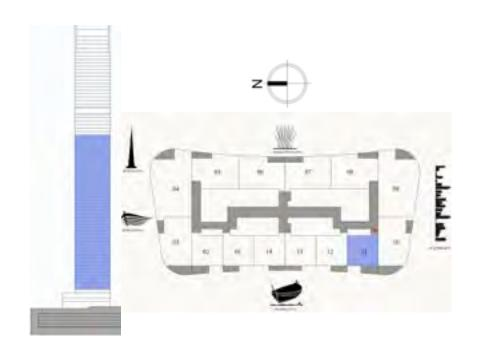




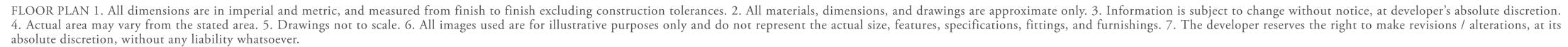
LEVEL 4-52

1 BEDROOM

SUITE AREA	725.49 SQ.FT.	67.40 SQ.M.
BALCONY AREA	86.22 SQ.FT.	8.01 SQ.M.
TOTAL AREA	811.71 SQ.FT.	75.41 SQ.M.







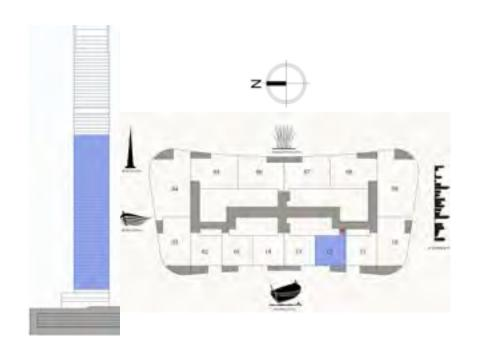





LEVEL 4-52

1 BEDROOM

SUITE AREA	721.18 SQ.FT.	67.0 SQ.M.
BALCONY AREA	63.18 SQ.FT.	5.87 SQ.M.
TOTAL AREA	784.36 SQ.FT.	72.87 SQ.M.







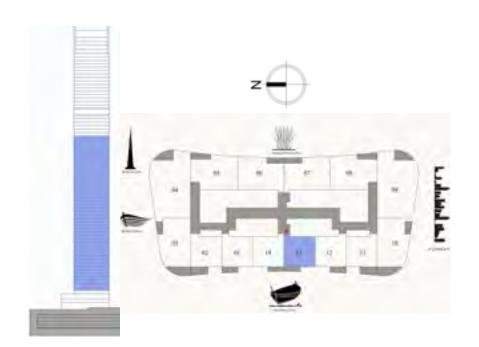





LEVEL 4-52

1 BEDROOM

SUITE AREA	721.18 SQ.FT.	67.0 SQ.M.
BALCONY AREA	44.13 SQ.FT.	4.10 SQ.M.
TOTAL AREA	765.31 SQ.FT.	71.10 SQ.M.







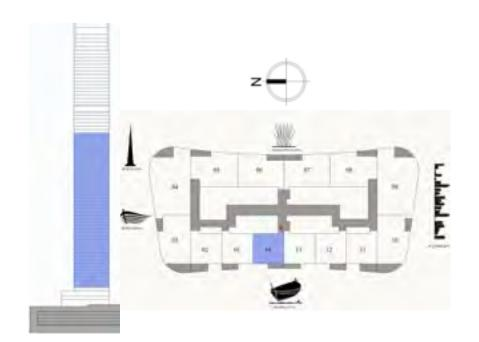




LEVEL 4-52

1 BEDROOM

SUITE AREA	721.18 SQ.FT.	67.0 SQ.M.
BALCONY AREA	44.13 SQ.FT.	4.10 SQ.M.
TOTAL AREA	765.31 SO.FT.	71.10 SO.M.





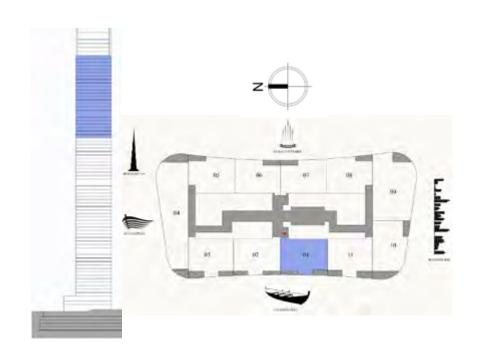


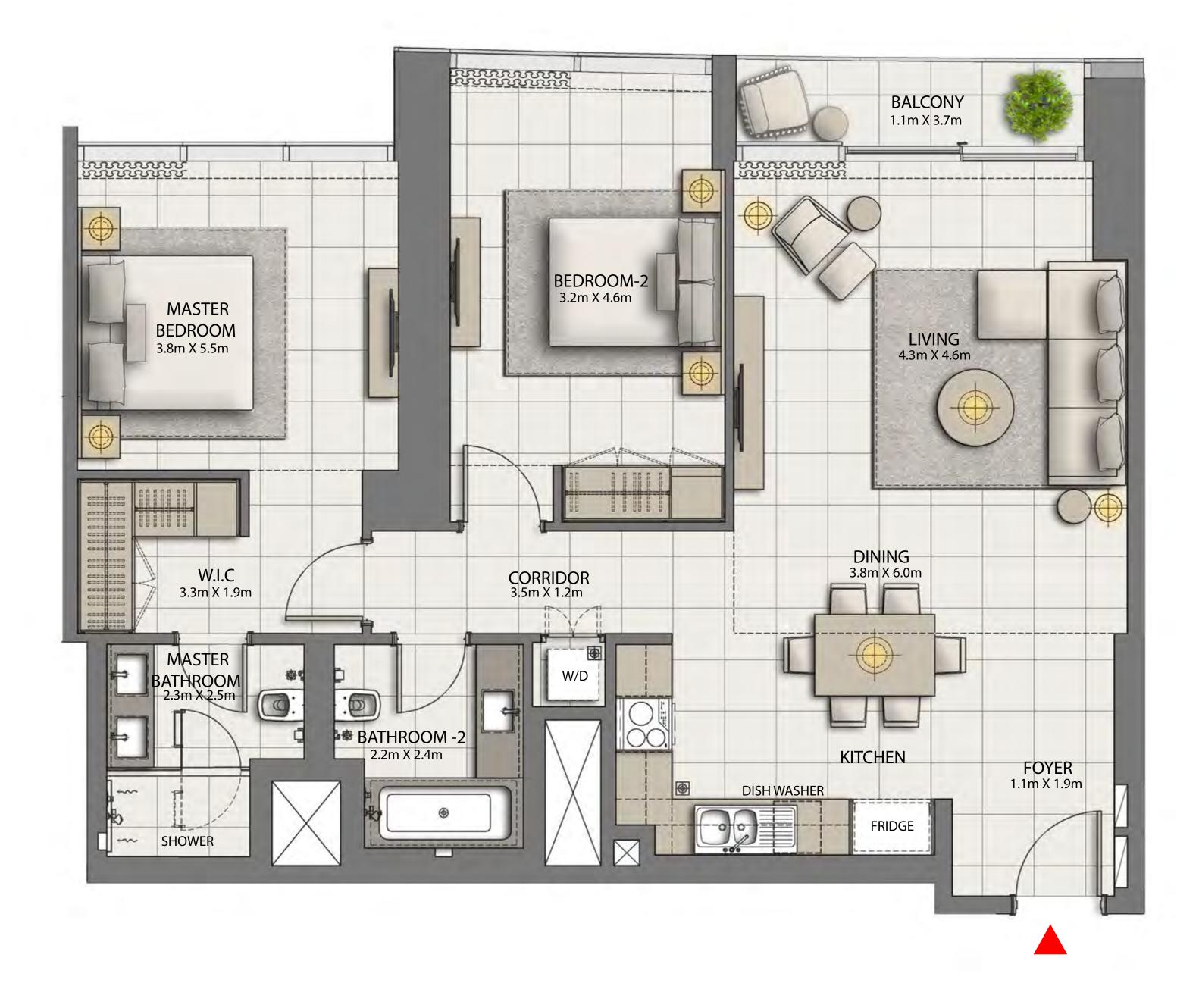


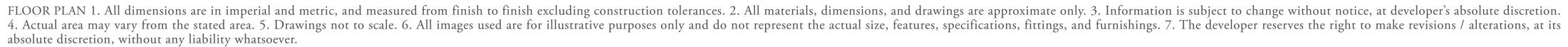
LEVEL 54-69

2 BEDROOM

SUITE AREA	1158.73 SQ.FT.	107.65 SQ.M.
BALCONY AREA	44.89 SQ.FT.	4.17 SQ.M.
TOTAL AREA	1203.62 SQ.FT.	111.82 SQ.M.







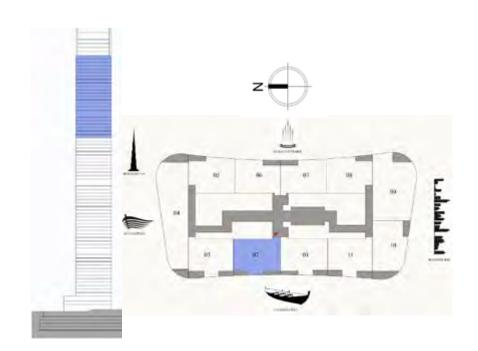





LEVEL 54-69

2 BEDROOM

SUITE AREA	1158.73 SQ.FT.	107.65 SQ.M.
BALCONY AREA	44.89 SQ.FT.	4.17 SQ.M.
TOTAL AREA	1203.62 SQ.FT.	111.82 SQ.M.







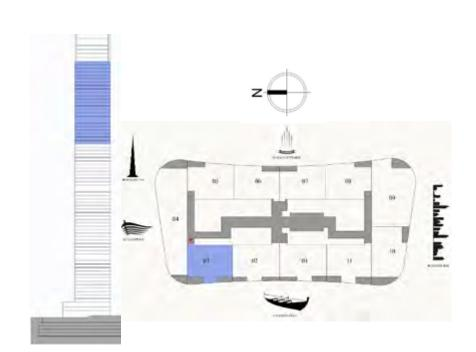





LEVEL 54-69

2 BEDROOM

SUITE AREA	1154.11 SQ.FT.	107.22 SQ.M.
BALCONY AREA	85.36 SQ.FT.	7.93 SQ.M.
TOTAL AREA	1239.47 SQ.FT.	115.15 SQ.M.







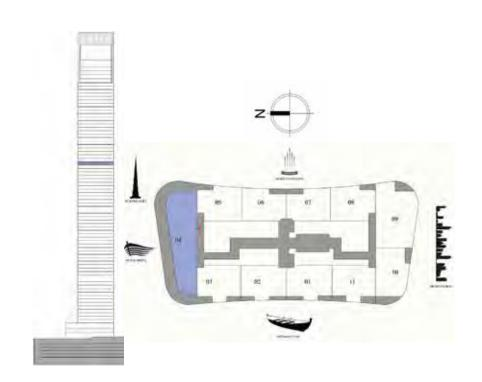


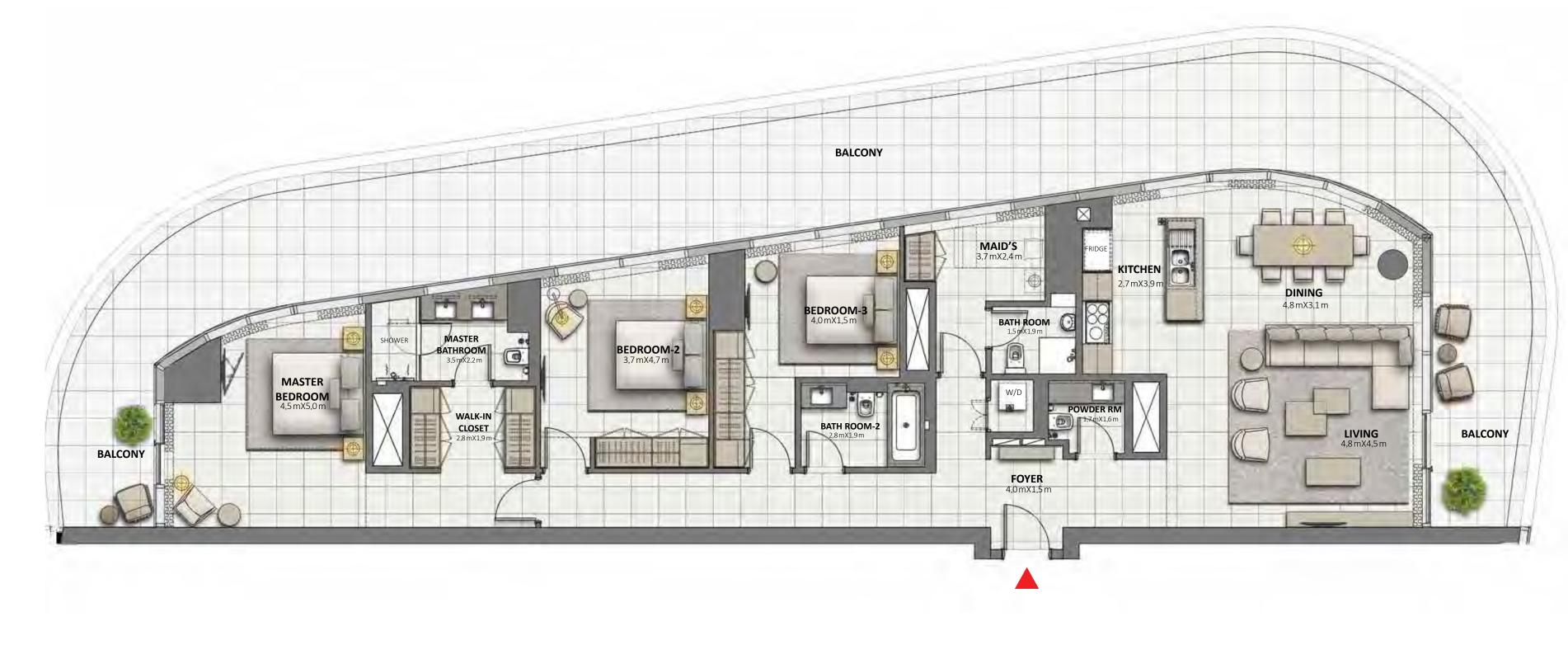


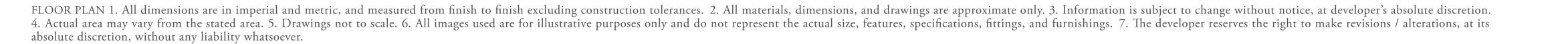
LEVEL 54

3 BEDROOM

SUITE AREA	1965.81 SQ.FT.	182.63 SQ.M.
BALCONY AREA	1276.60 SQ.FT.	118.60 SQ.M.
TOTAL AREA	3242.41 SQ.FT.	301.23 SQ.M.







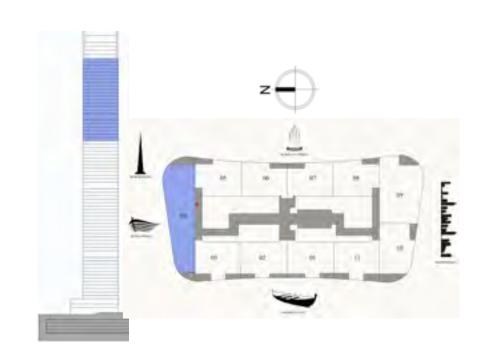


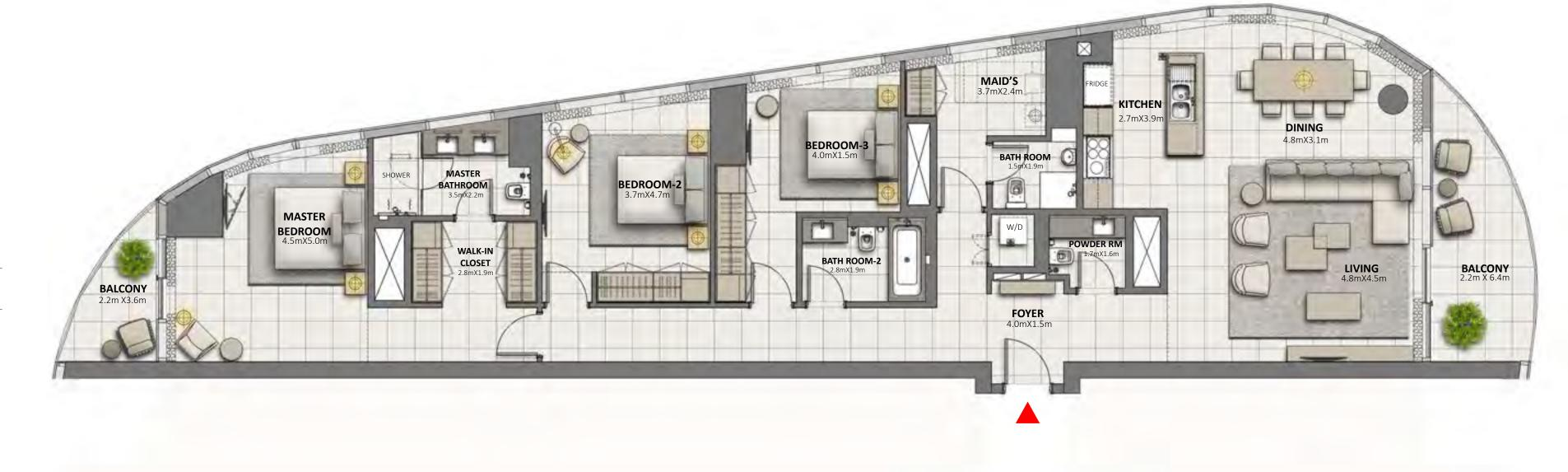


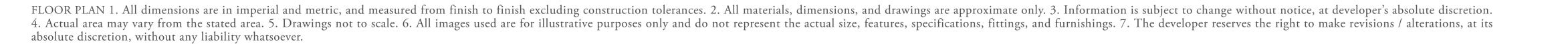
LEVEL 55-69

3 BEDROOM

SUITE AREA	1965.81 SQ.FT.	182.63 SQ.M.
BALCONY AREA	182.88 SQ.FT.	16.99 SQ.M.
TOTAL AREA	2148.69 SQ.FT.	199.62 SQ.M.







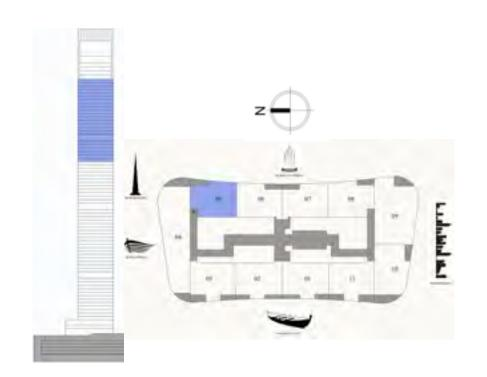


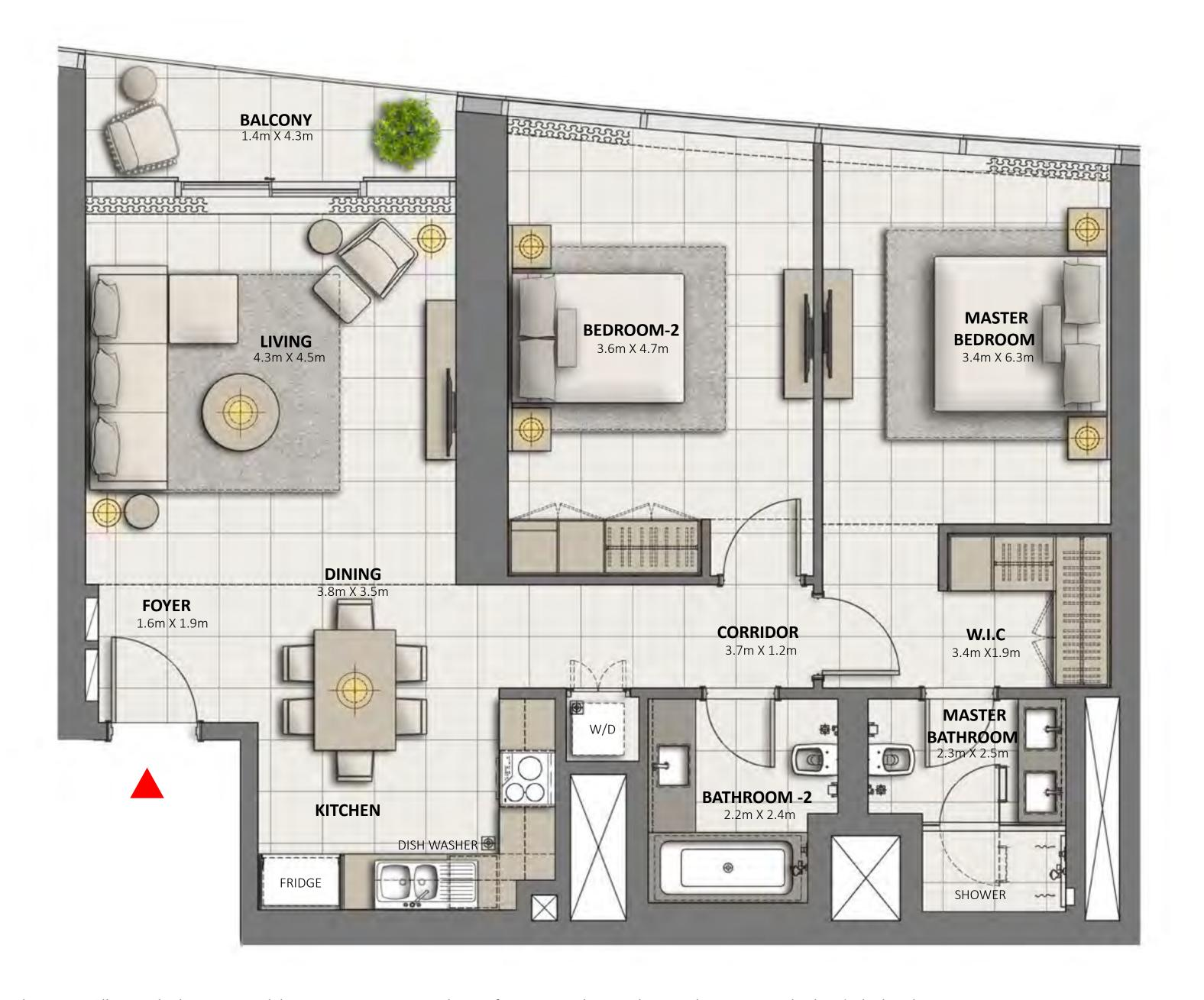


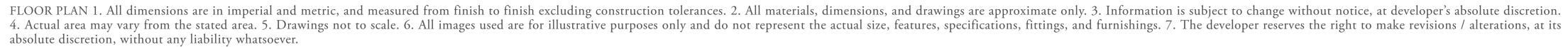
LEVEL 54-69

2 BEDROOM

SUITE AREA	1126.55 SQ.FT.	104.66 SQ.M.
BALCONY AREA	67.60 SQ.FT.	6.28 SQ.M.
TOTAL AREA	1194.15 SQ.FT.	110.94 SQ.M.







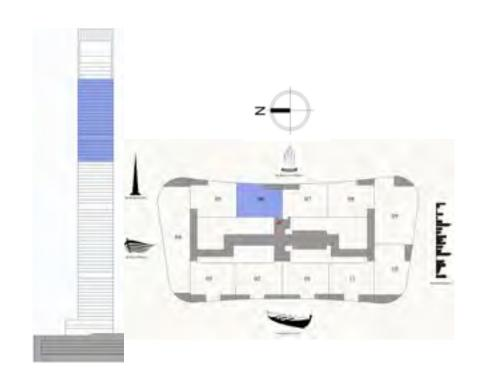




LEVEL 54-69

2 BEDROOM

SUITE AREA	1063.37 SQ.FT.	98.79 SQ.M.
BALCONY AREA	65.12 SQ.FT.	6.05 SQ.M.
TOTAL AREA	1128.49SQ.FT.	104.84 SQ.M.







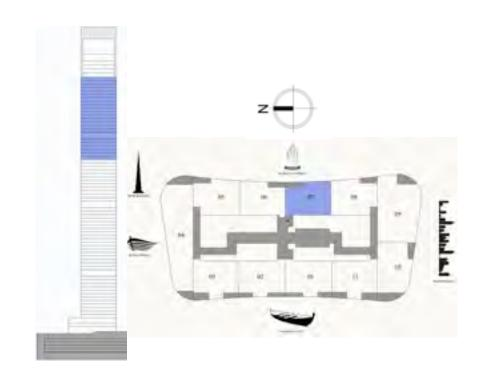




LEVEL 54-69

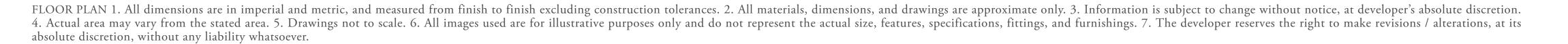
2 BEDROOM

SUITE AREA	1063.37 SQ.FT.	98.79 SQ.M.
BALCONY AREA	65.12 SQ.FT.	6.05 SQ.M.
TOTAL AREA	1128.49SQ.FT.	104.84 SQ.M.









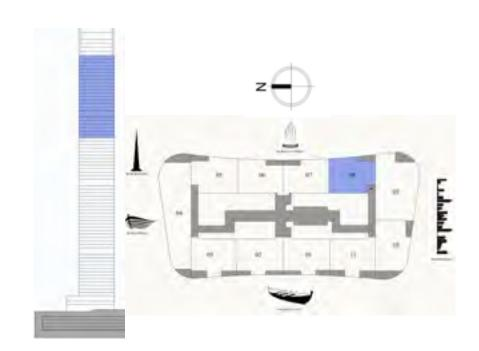


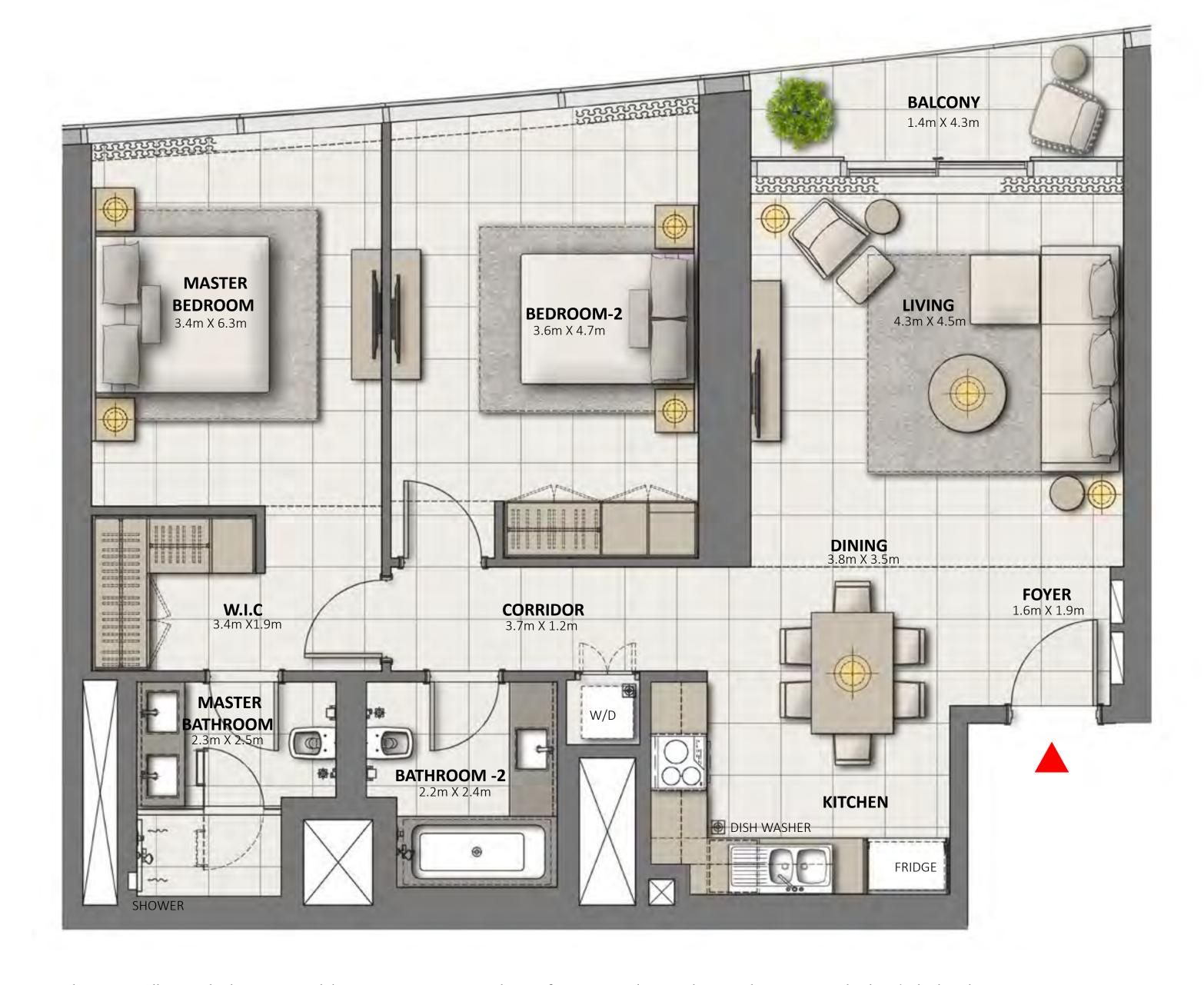


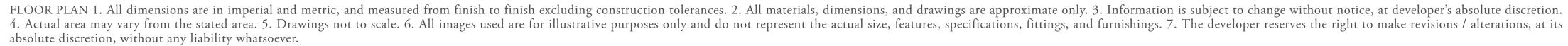
LEVEL 54-69

2 BEDROOM

SUITE AREA	1126.55 SQ.FT.	104.66 SQ.M.
BALCONY AREA	67.60 SQ.FT.	6.28 SQ.M.
TOTAL AREA	1194.15 SQ.FT.	110.94 SQ.M.







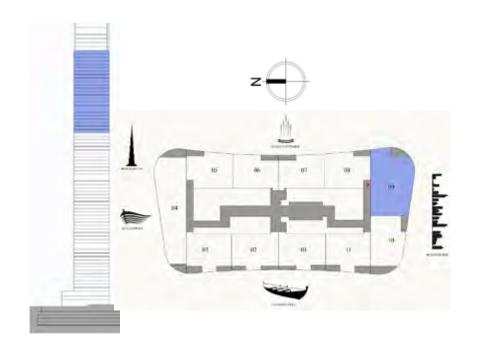





LEVEL 54-69

3 BEDROOM

SUITE AREA	1821.68 SQ.FT.	169.24 SQ.M.
BALCONY AREA	104.73 SQ.FT.	9.73 SQ.M.
TOTAL AREA	1926.41 SQ.FT.	178.97 SQ.M.







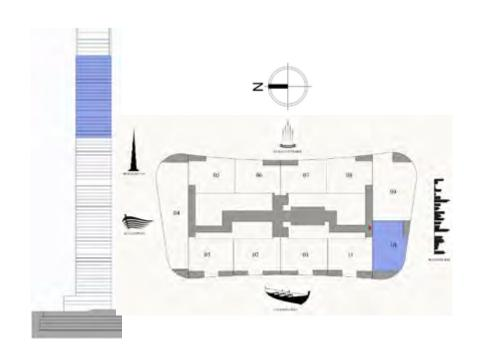


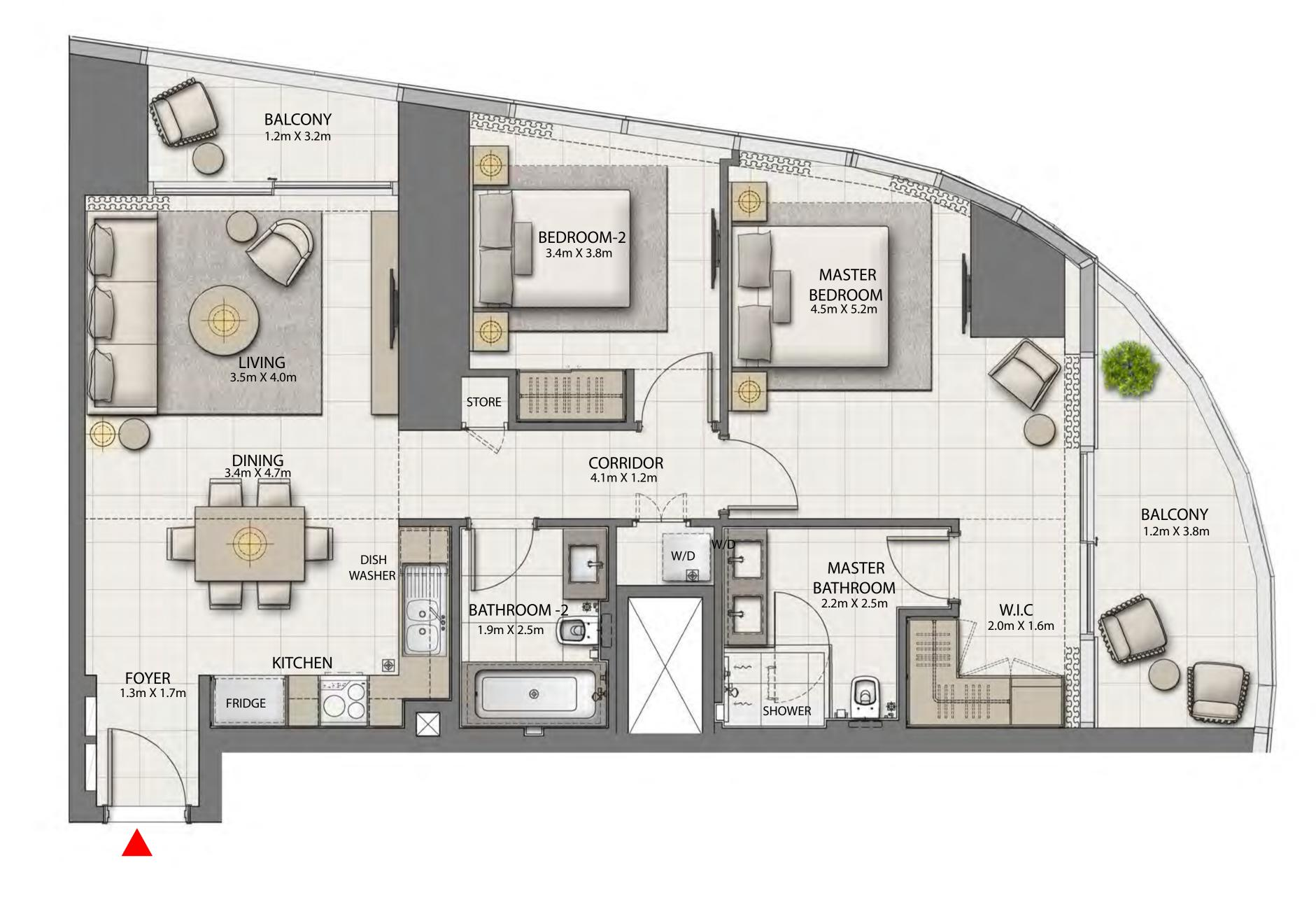


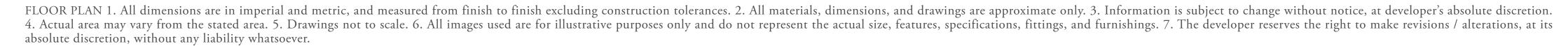
LEVEL 54-69

2 BEDROOM

SUITE AREA	1121.92 SQ.FT.	104.23 SQ.M.
BALCONY AREA	167.06 SQ.FT.	15.52 SQ.M.
TOTAL AREA	1288.98 SQ.FT.	119.75 SQ.M.







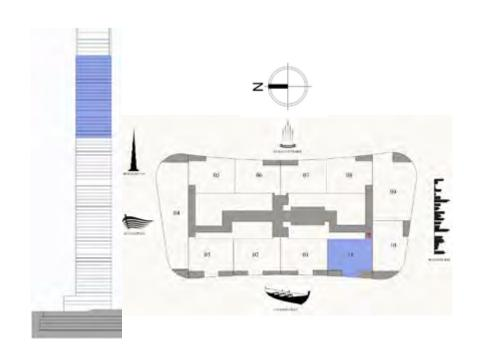




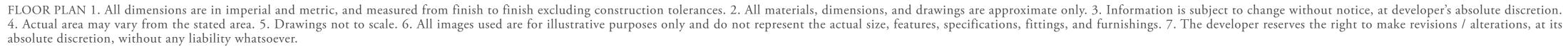
LEVEL 54-69

2 BEDROOM

SUITE AREA	1154.11 SQ.FT.	107.22 SQ.M.
BALCONY AREA	85.36 SQ.FT.	7.93 SQ.M.
TOTAL AREA	1239.47 SQ.FT.	115.15 SQ.M.







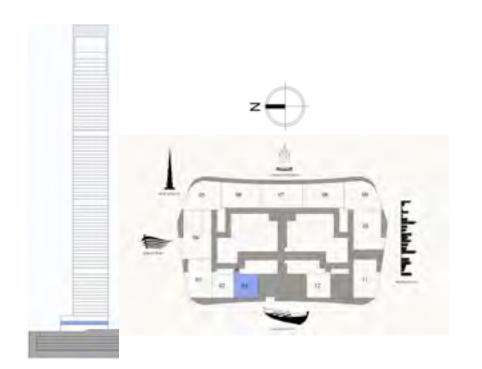




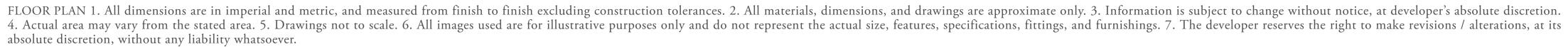
LEVEL PODIUM 1

1 BEDROOM

SUITE AREA	715.05 SQ.FT.	66.43 SQ.M.
BALCONY AREA	111.19 SQ.FT.	10.33 SQ.M.
TOTAL AREA	826.24 SQ.FT.	76.76 SQ.M.







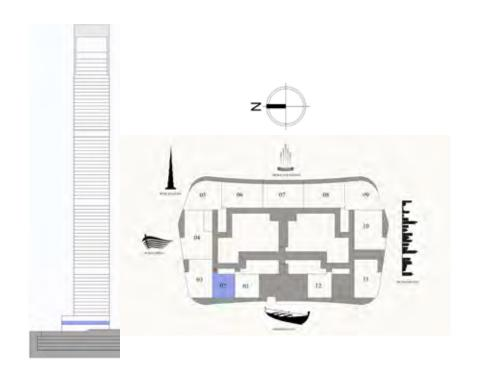




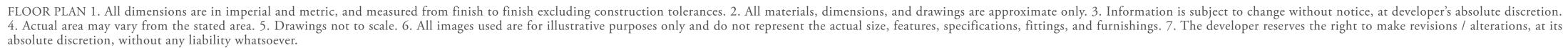
LEVEL PODIUM 1

1 BEDROOM

SUITE AREA	719.35 SQ.FT.	66.83 SQ.M.
BALCONY AREA	148.97 SQ.FT.	13.84 SQ.M.
TOTAL AREA	868.32 SQ.FT.	80.67 SQ.M.







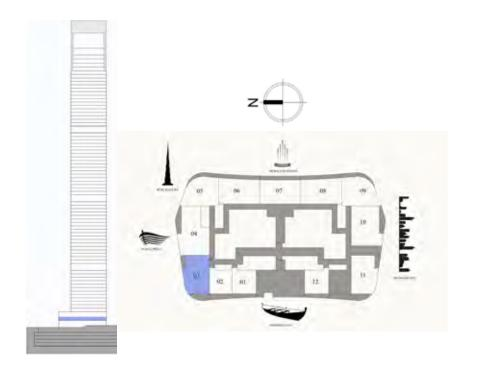


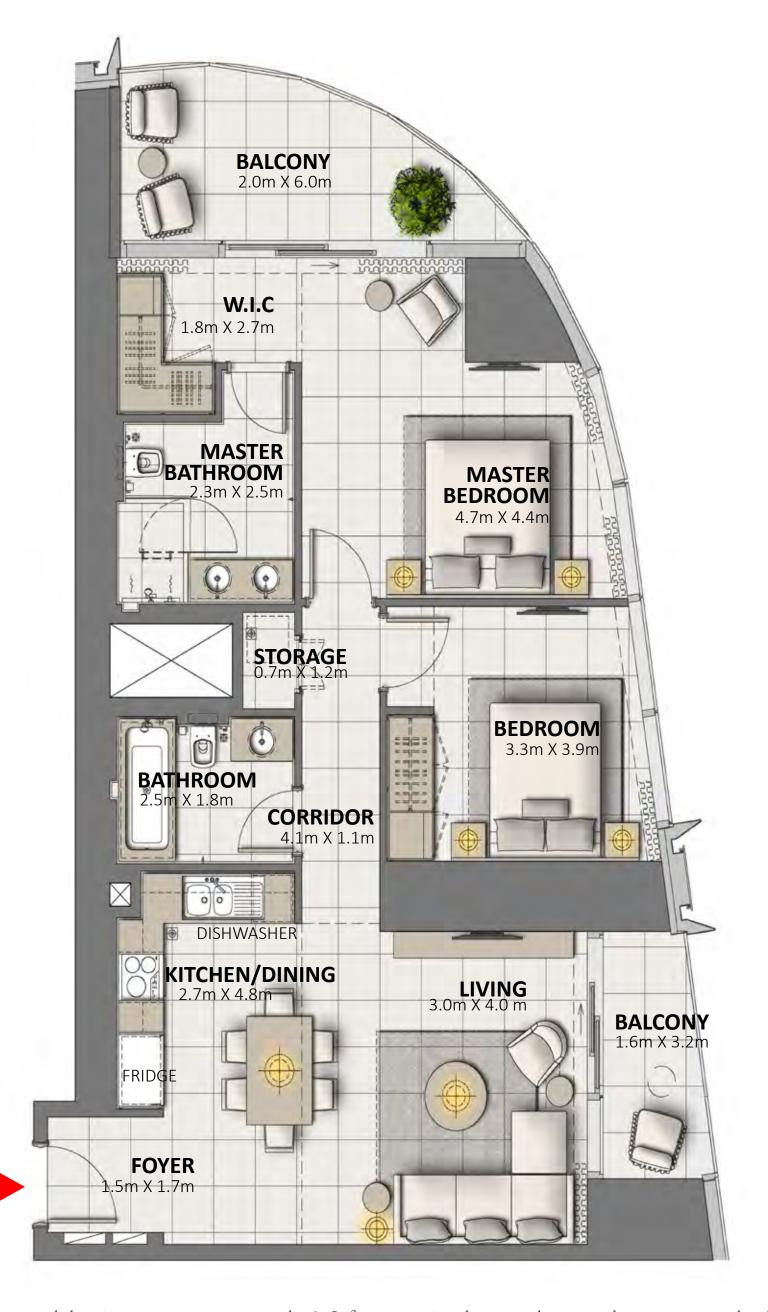


LEVEL PODIUM 1

2 BEDROOM

SUITE AREA	1076.82 SQ.FT.	100.04 SQ.M.
BALCONY AREA	165.87 SQ.FT.	15.41 SQ.M.
TOTAL AREA	1242.69 SQ.FT.	115.45 SQ.M.



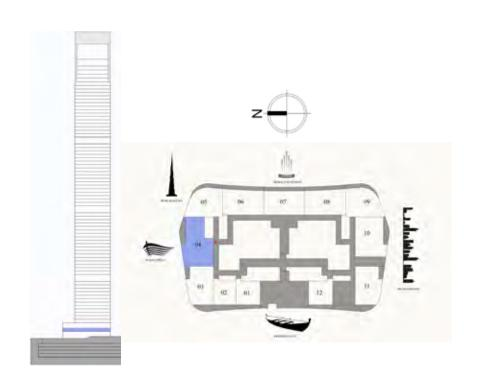




LEVEL PODIUM 1

2 BEDROOM

SUITE AREA	1499.41 SQ.FT.	139.30 SQ.M.
BALCONY AREA	127.89 SQ.FT.	11.89 SQ.M.
TOTAL AREA	1627.30 SQ.FT.	151.19 SQ.M.



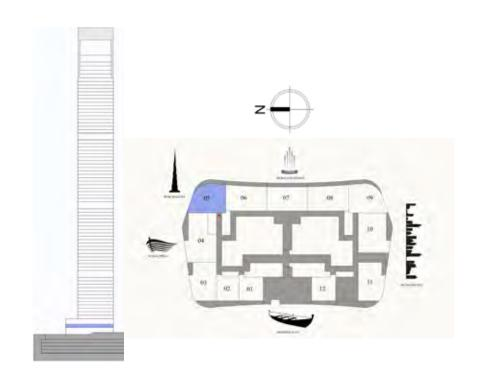


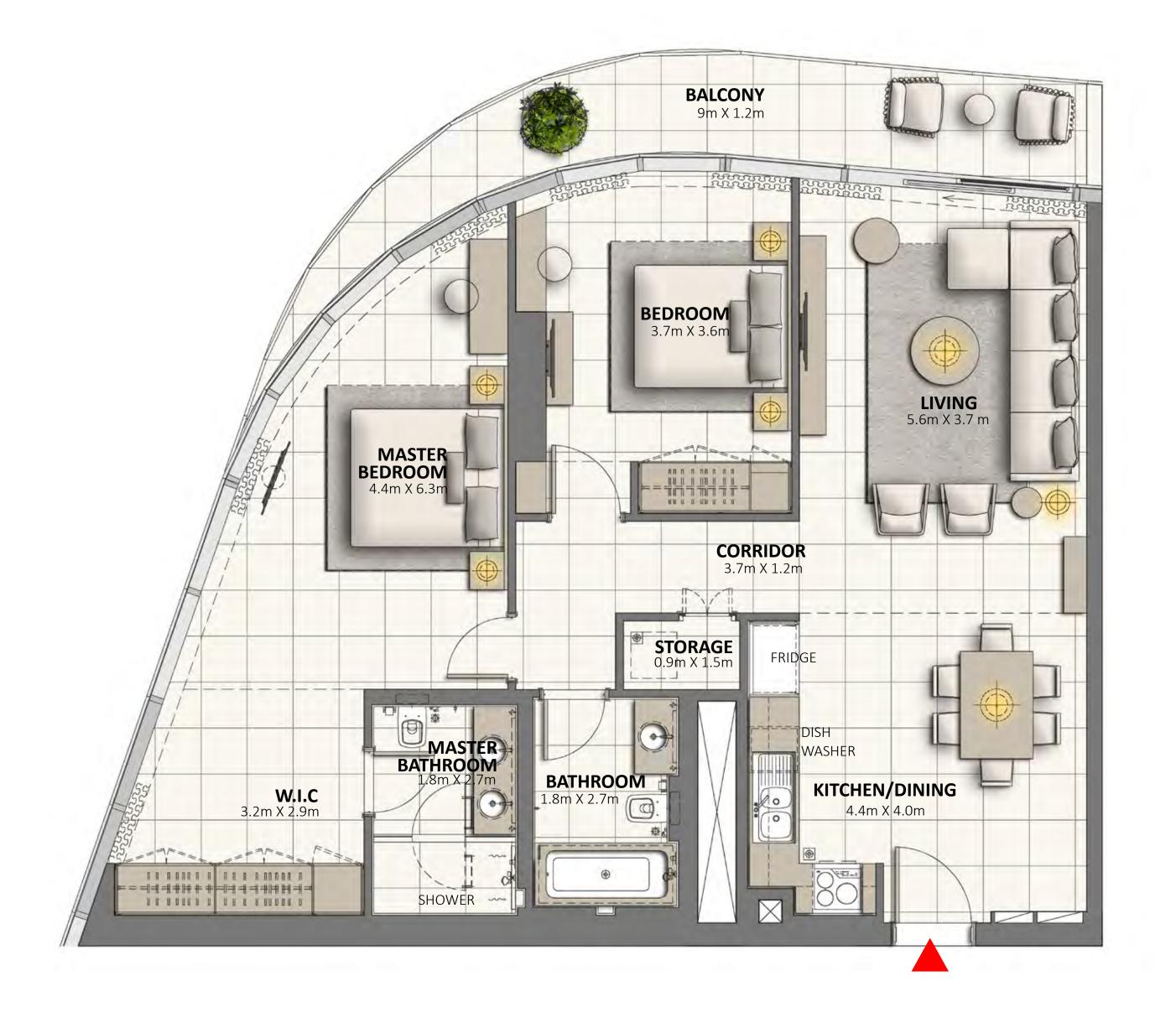


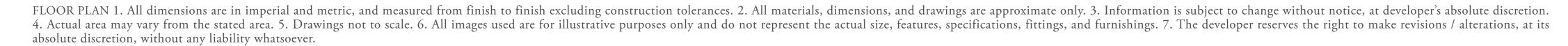
LEVEL PODIUM 1

2 BEDROOM

SUITE AREA	1188.12 SQ.FT.	110.38 SQ.M.
BALCONY AREA	146.07 SQ.FT.	13.57 SQ.M.
TOTAL AREA	1334.19 SQ.FT.	123.95 SQ.M.







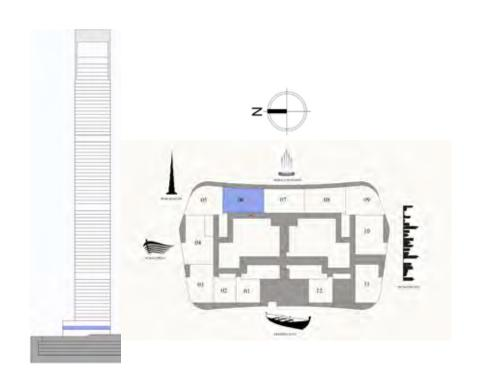


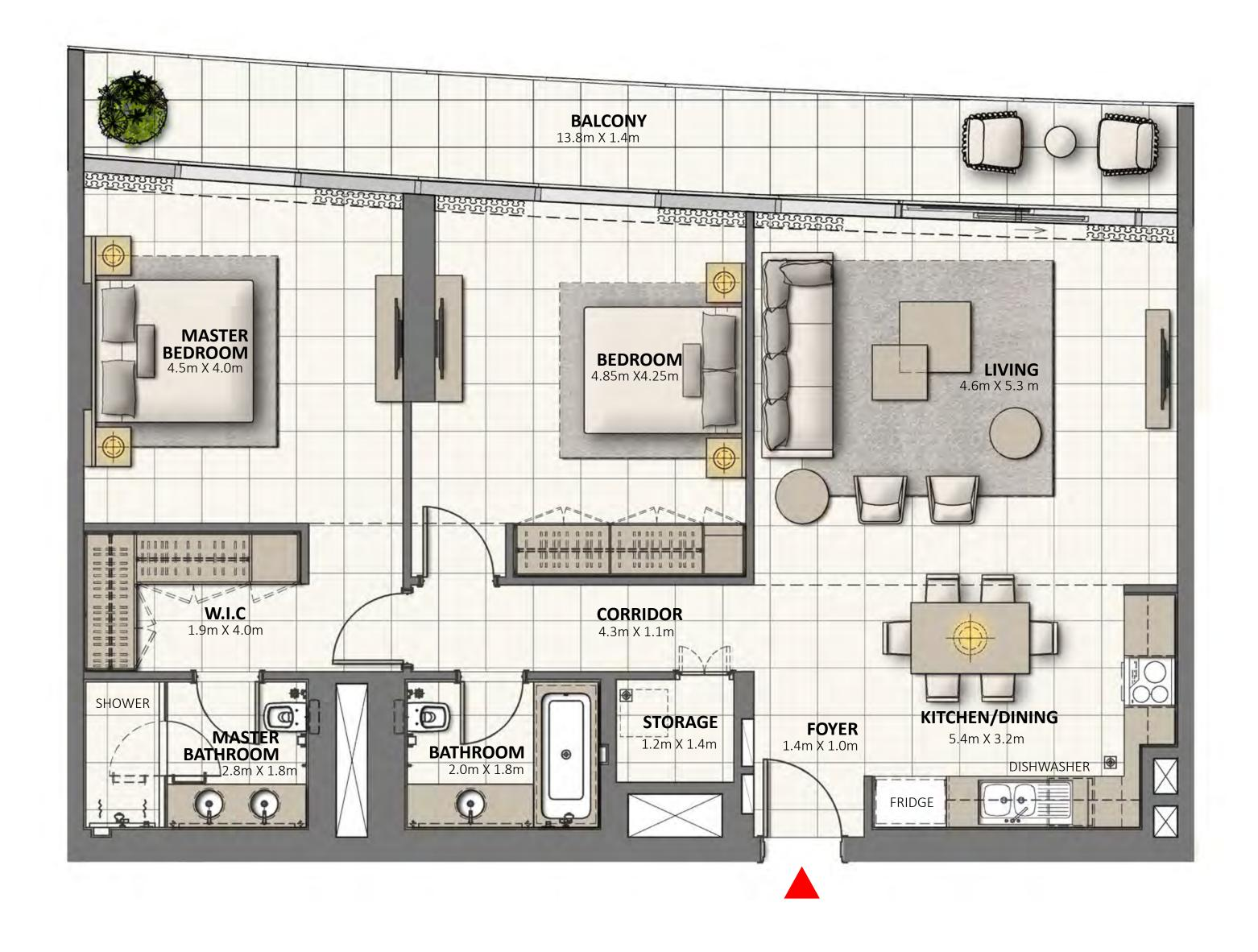


LEVEL PODIUM 1

2 BEDROOM

SUITE AREA	1230.42 SQ.FT.	114.31 SQ.M.
BALCONY AREA	207.53 SQ.FT.	19.28 SQ.M.
TOTAL AREA	1437.95 SQ.FT.	133.59 SQ.M.



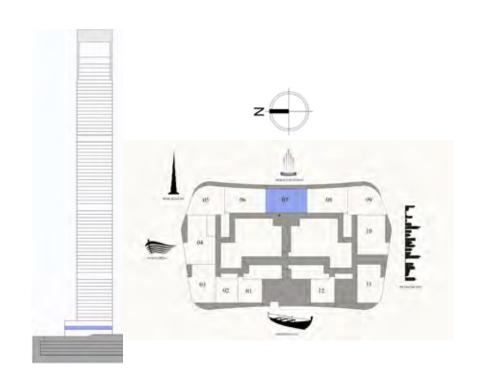




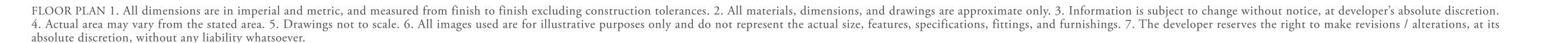
LEVEL PODIUM 1

2 BEDROOM

SUITE AREA	1176.50 SQ.FT.	109.30 SQ.M.
BALCONY AREA	207.31 SQ.FT.	19.26 SQ.M.
TOTAL AREA	1383.81 SQ.FT.	128.56 SQ.M.





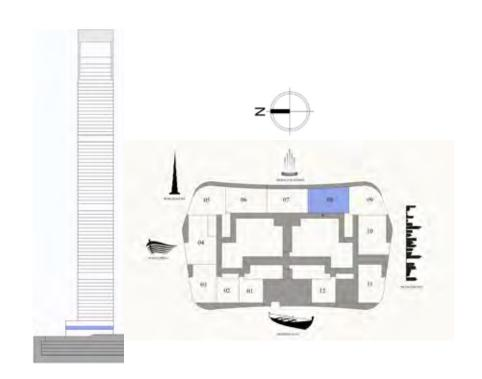


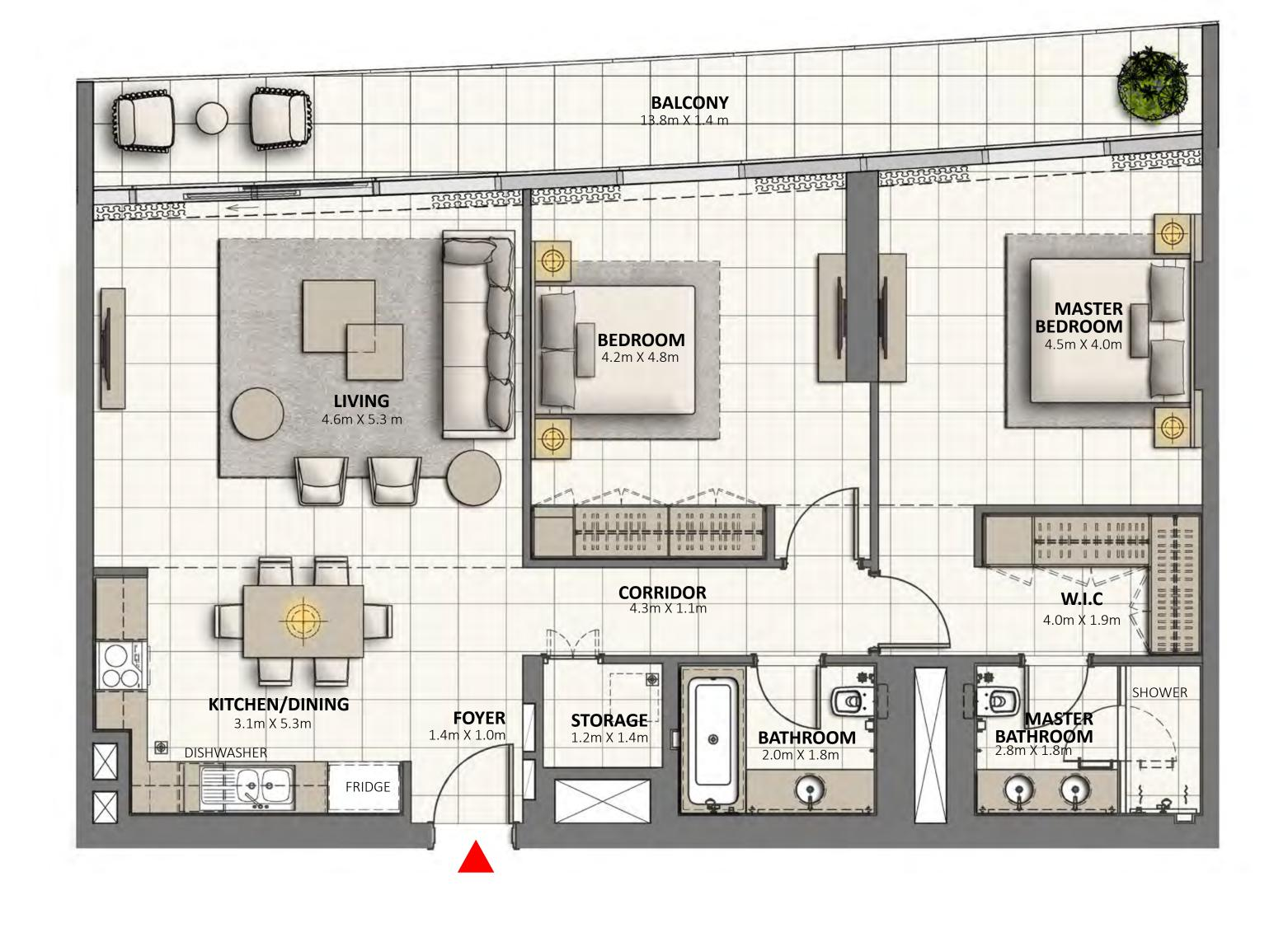


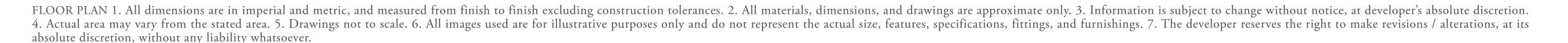
LEVEL PODIUM 1

2 BEDROOM

SUITE AREA	1236.00 SQ.FT.	114.83 SQ.M.
BALCONY AREA	207.53 SQ.FT.	19.28 SQ.M.
TOTAL AREA	1443.55 SQ.FT.	134.11 SQ.M.





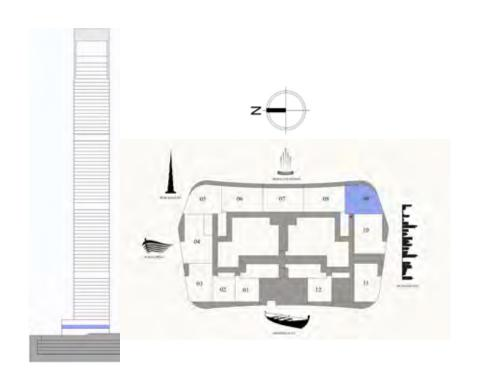


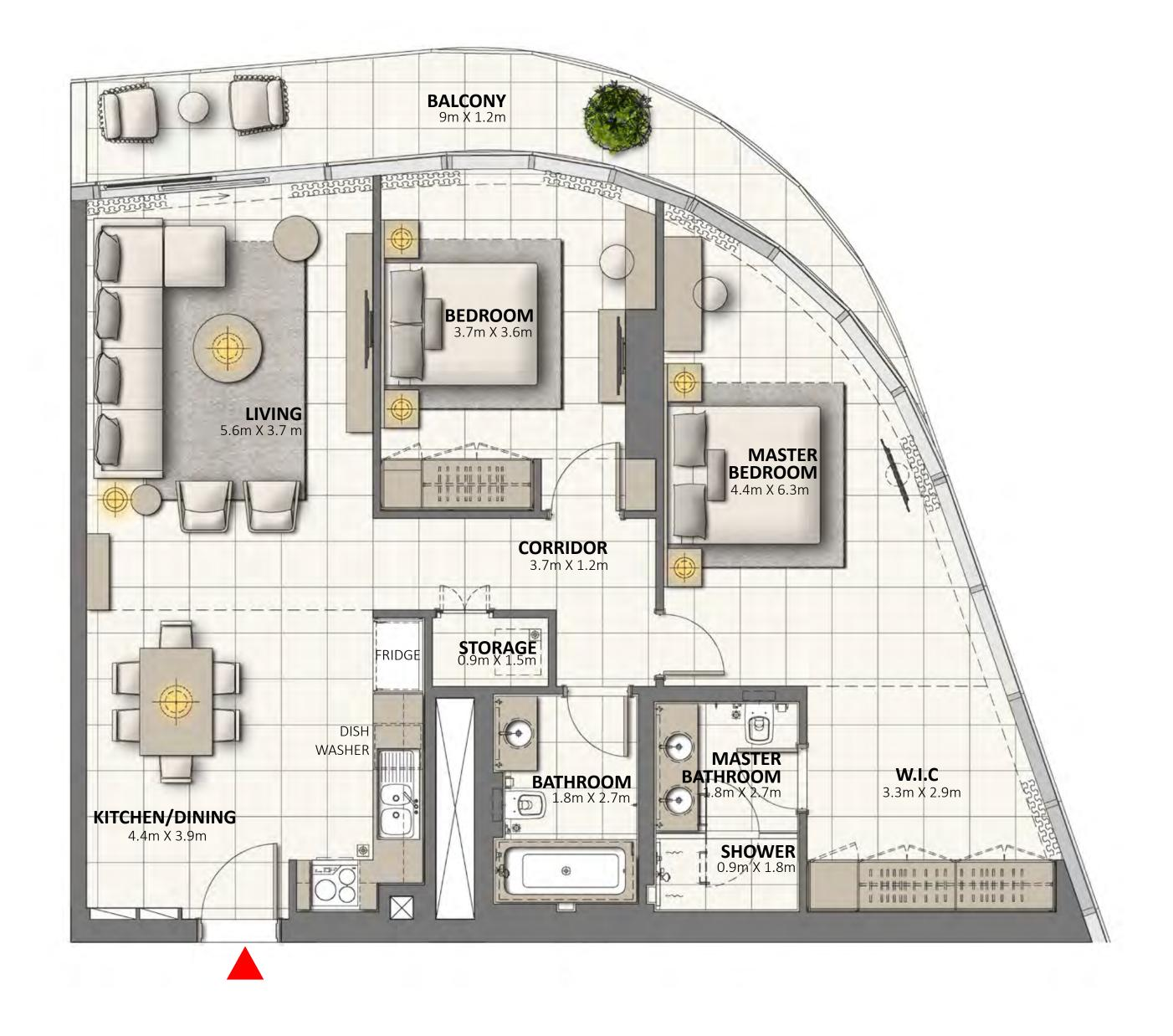


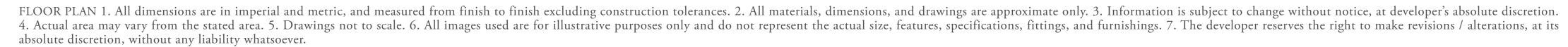
LEVEL PODIUM 1

2 BEDROOM

SUITE AREA	1188.12 SQ.FT.	110.38 SQ.M.
BALCONY AREA	146.07 SQ.FT.	13.57 SQ.M.
TOTAL AREA	1334.19 SQ.FT.	123.95 SQ.M.





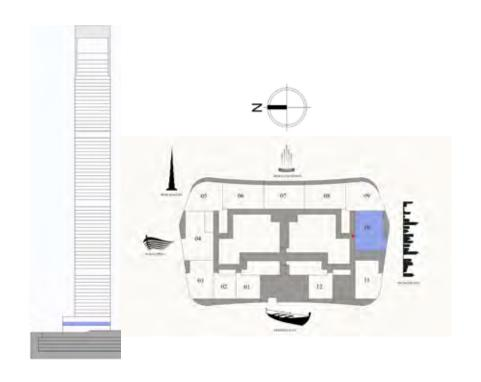




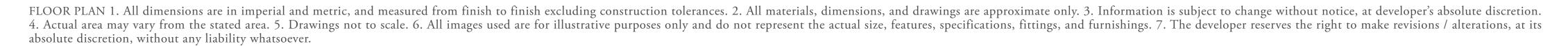
LEVEL PODIUM 1

2 BEDROOM

SUITE AREA	1350.12 SQ.FT.	125.43 SQ.M.
BALCONY AREA	128.41 SQ.FT.	11.93 SQ.M.
TOTAL AREA	1478.53 SQ.FT.	137.36 SQ.M.





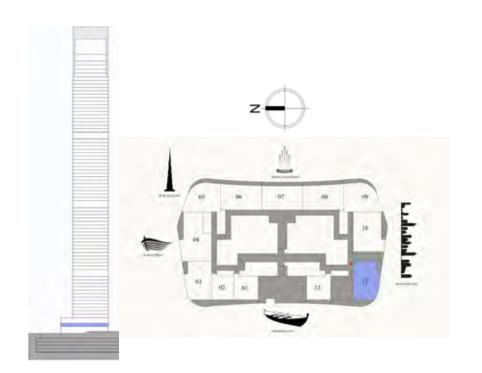


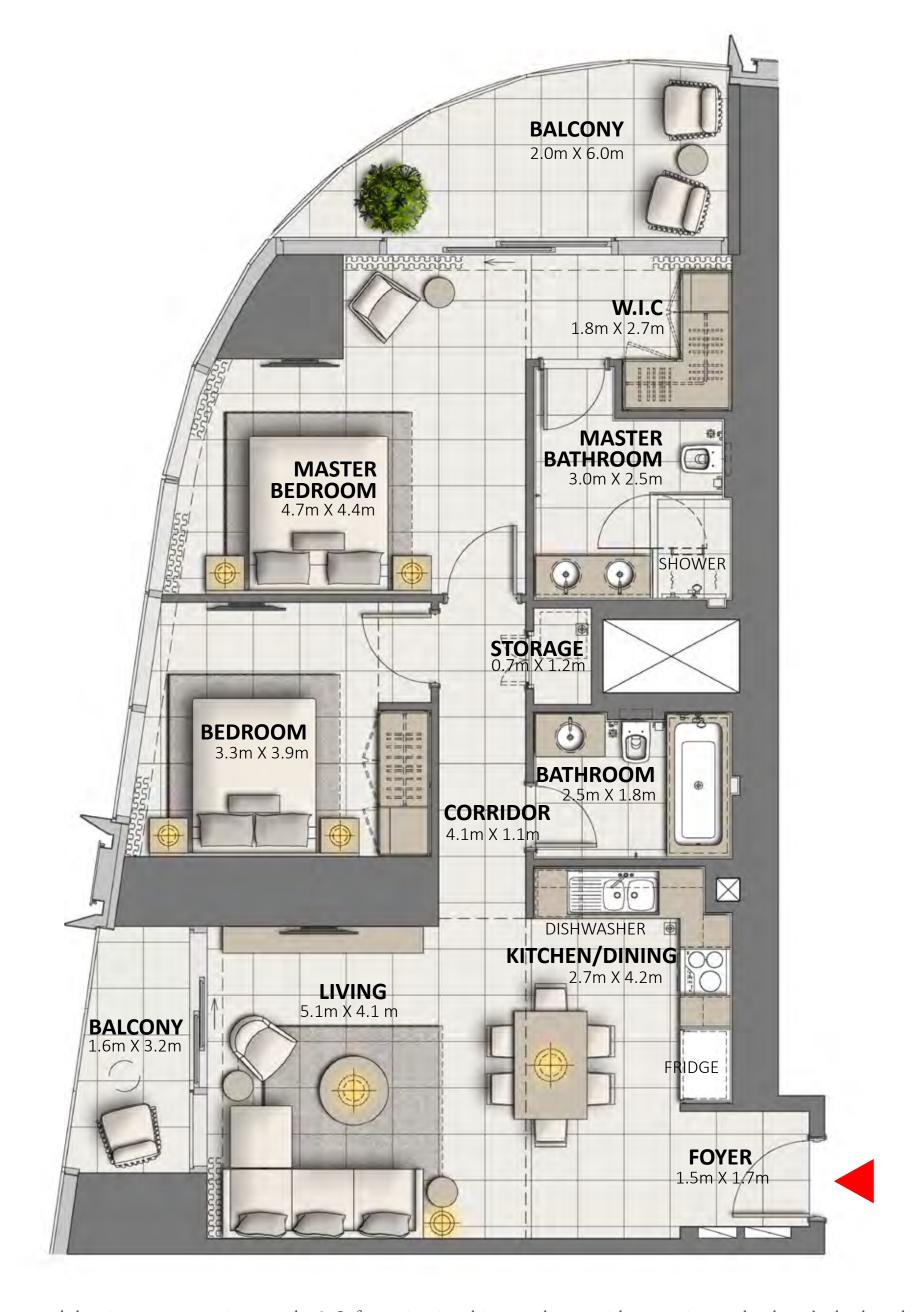



LEVEL PODIUM 1

2 BEDROOM

SUITE AREA	1163.36 SQ.FT.	108.08 SQ.M.
BALCONY AREA	165.12 SQ.FT.	15.34 SQ.M.
TOTAL AREA	1328.48 SO.FT.	123.42ZZ SO.M.







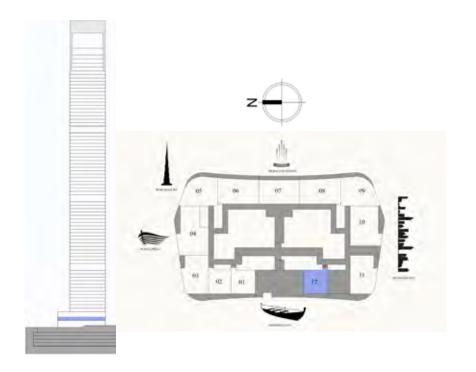




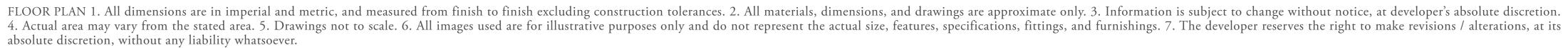
LEVEL PODIUM 1

1 BEDROOM

SUITE AREA	715.05 SQ.FT.	66.43 SQ.M.
BALCONY AREA	111.19 SQ.FT.	10.33 SQ.M.
TOTAL AREA	826.24 SQ.FT.	76.76 SQ.M.







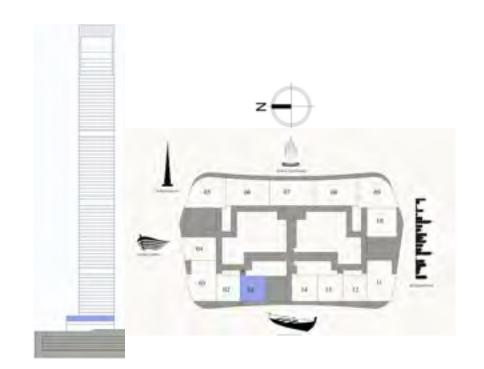




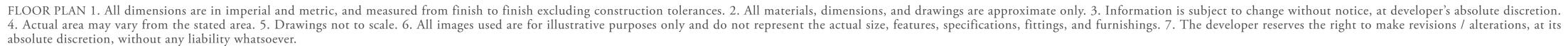
LEVEL PODIUM 2

1 BEDROOM

 SUITE AREA	720.00 SQ.FT.	66.89 SQ.M.
BALCONY AREA	111.19 SQ.FT.	10.33 SQ.M.
TOTAL AREA	831.19 SQ.FT.	77.22 SQ.M.







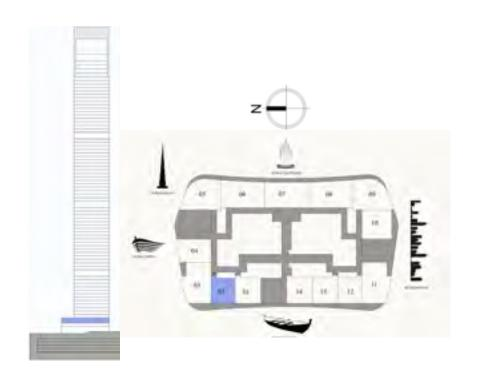




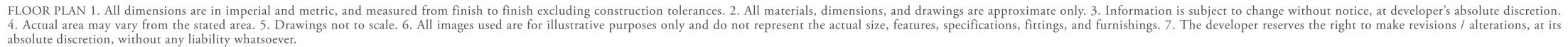
LEVEL PODIUM 2

1 BEDROOM

SUITE AREA	715.91 SQ.FT.	66.51 SQ.M.
BALCONY AREA	148.97 SQ.FT.	13.84 SQ.M.
TOTAL AREA	864.88 SQ.FT.	80.35 SQ.M.







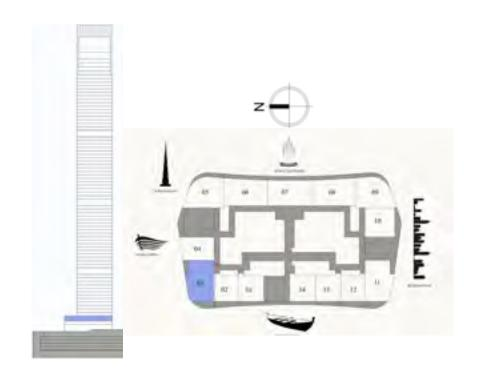


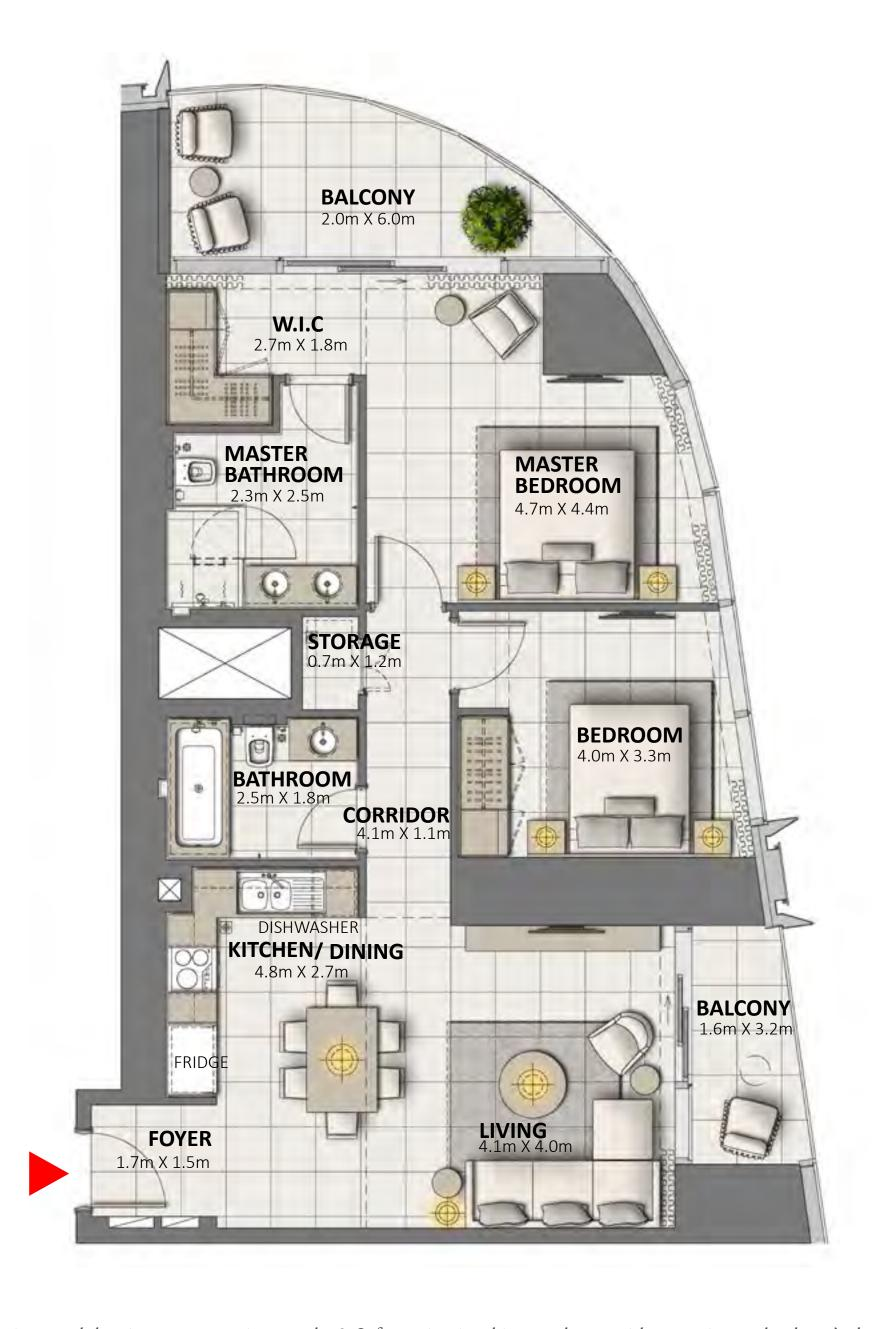


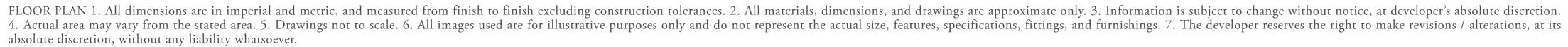
LEVEL PODIUM 2

2 BEDROOM

SUITE AREA	1076.28 SQ.FT.	99.99 SQ.M.
BALCONY AREA	165.12 SQ.FT.	15.34 SQ.M.
TOTAL AREA	1241.40 SQ.FT.	115.33 SQ.M.







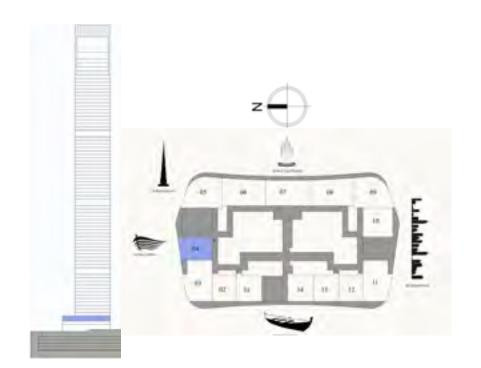





LEVEL PODIUM 2

1 BEDROOM

SUITE AREA	731.95 SQ.FT.	68.00 SQ.M.
BALCONY AREA	0.00 SQ.FT.	0.00 SQ.M.
TOTAL AREA	731.95 SQ.FT.	68.00 SQ.M.







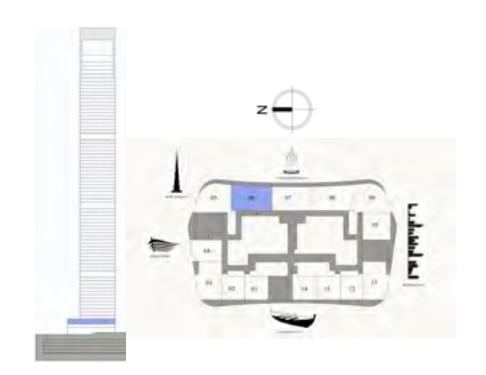


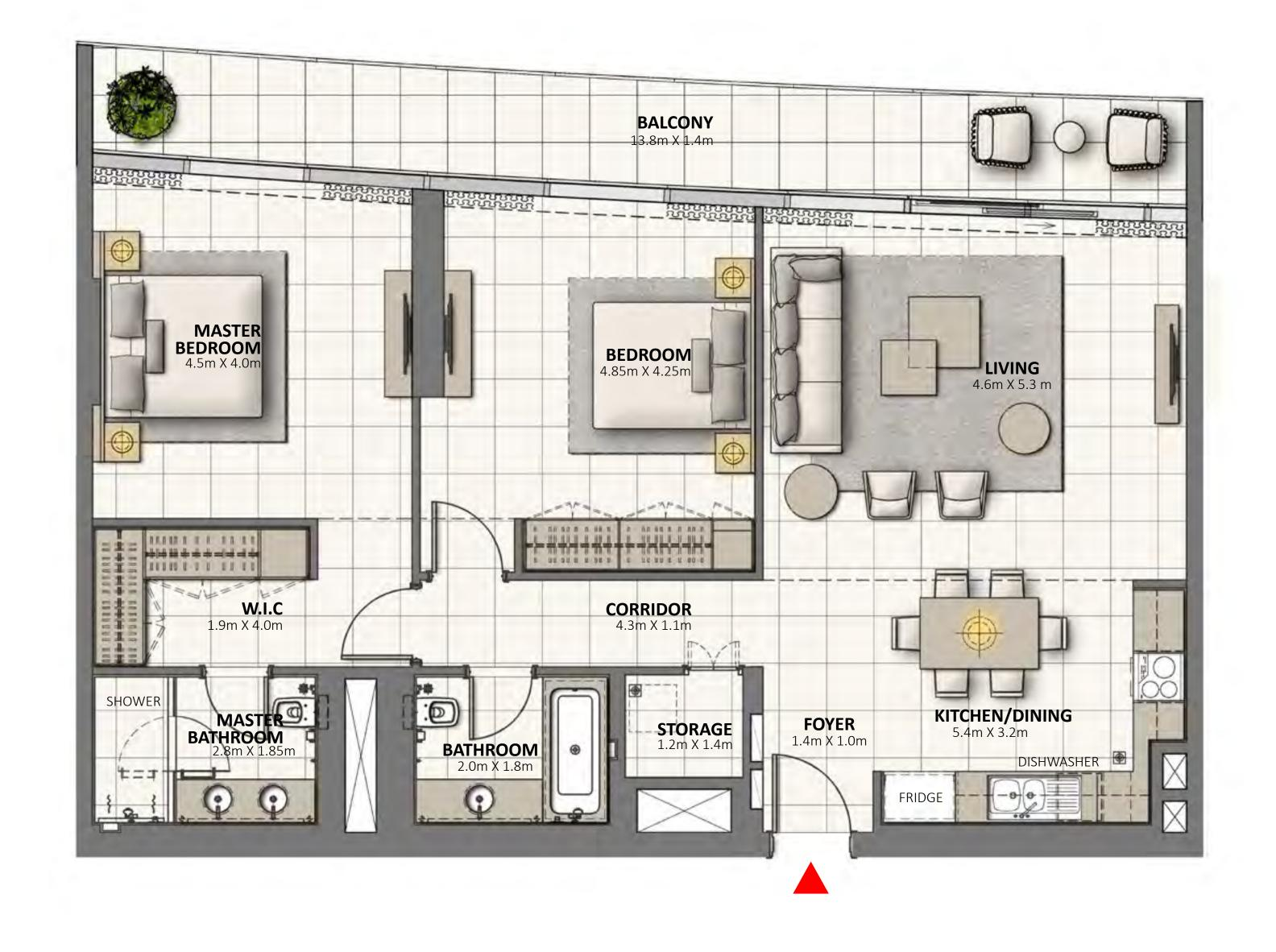


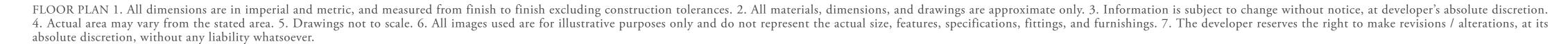
LEVEL PODIUM 2

2 BEDROOM

SUITE AREA	1230.42 SQ.FT.	114.31 SQ.M.
BALCONY AREA	207.53 SQ.FT.	19.28 SQ.M.
TOTAL AREA	1437.95 SQ.FT.	133.59 SQ.M.







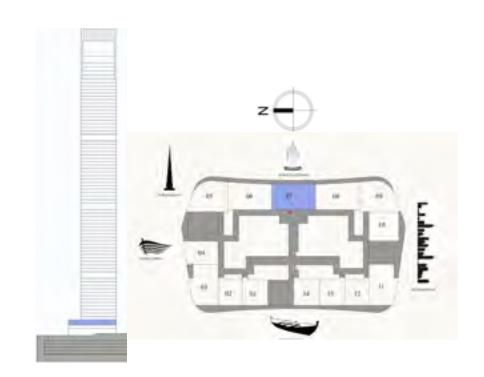


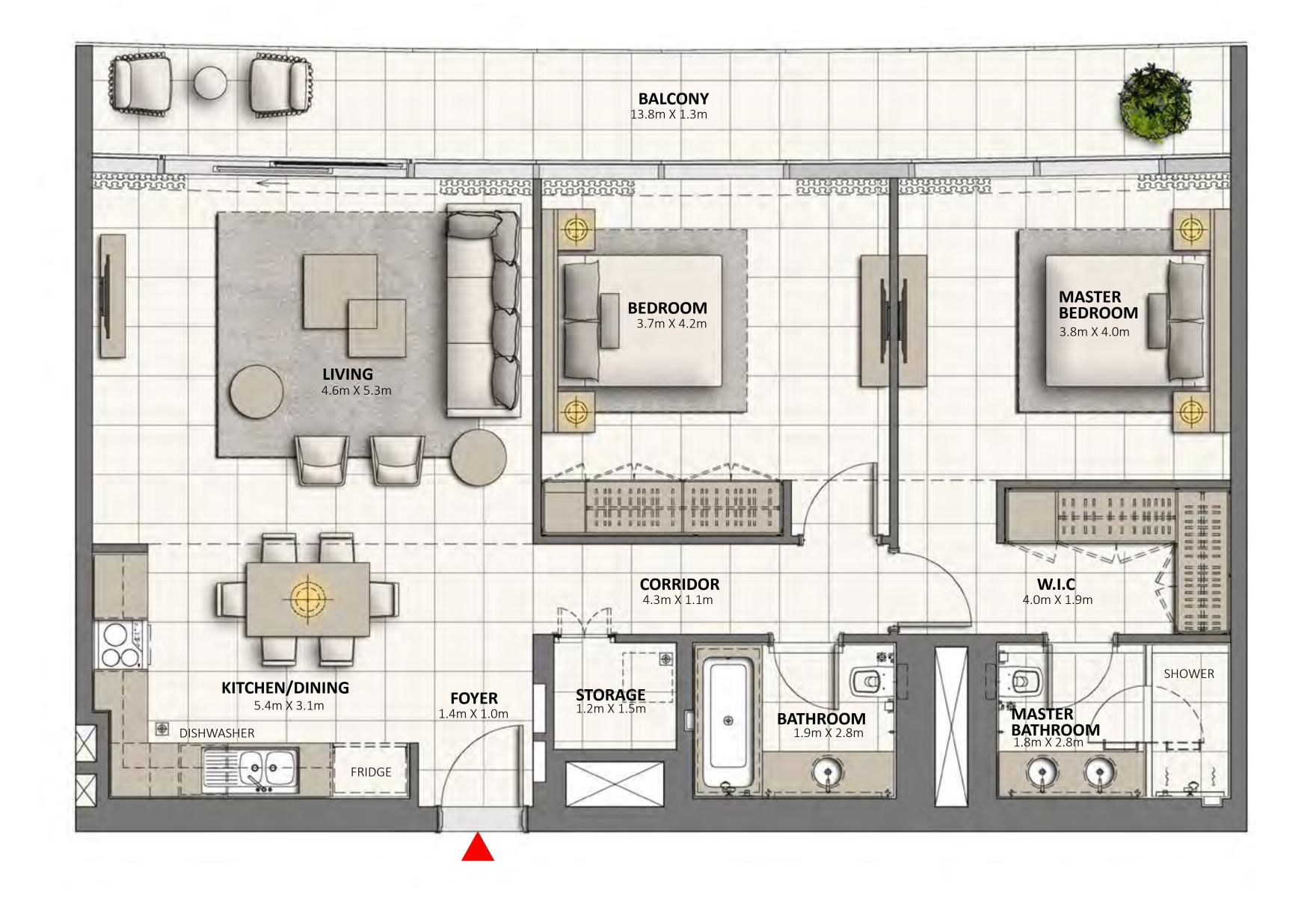


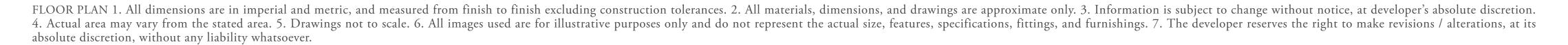
LEVEL PODIUM 2

2 BEDROOM

SUITE AREA	1176.50 SQ.FT.	109.30 SQ.M.
BALCONY AREA	207.31 SQ.FT.	19.26 SQ.M.
TOTAL AREA	1383.31 SQ.FT.	128.56 SQ.M.







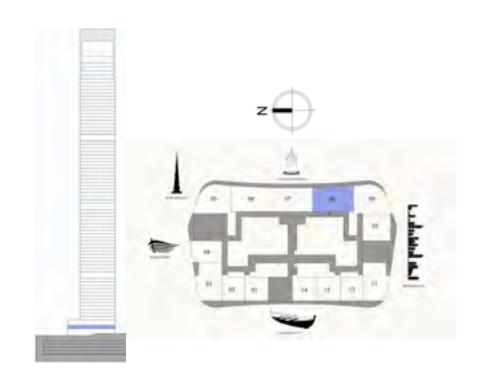


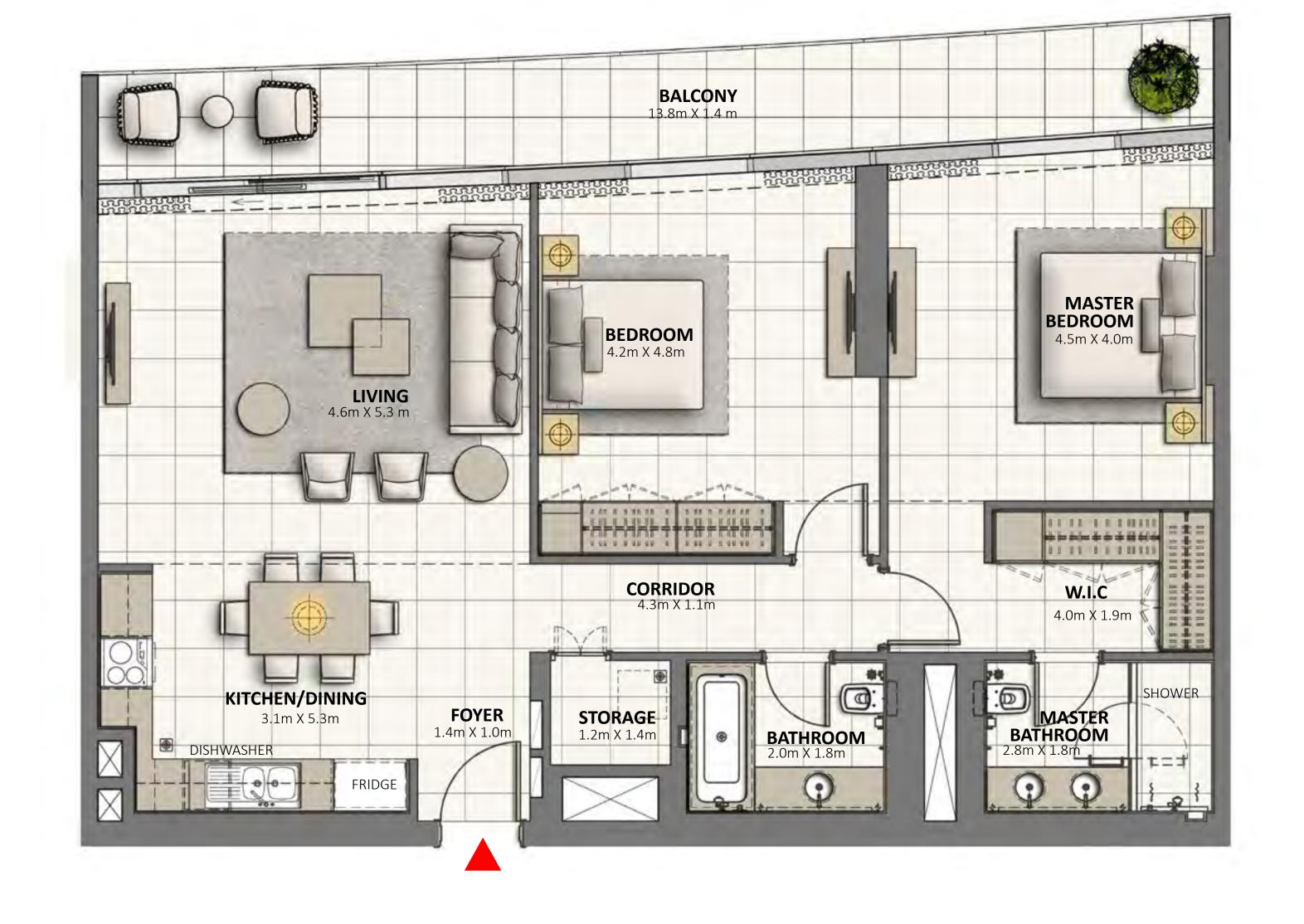


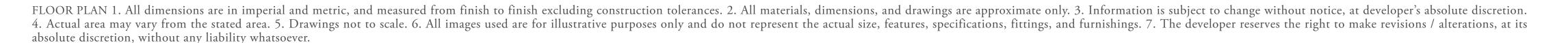
LEVEL PODIUM 2

2 BEDROOM

SUITE AREA	1236.02 SQ.FT.	114.83 SQ.M.
BALCONY AREA	207.53 SQ.FT.	19.28 SQ.M.
TOTAL AREA	1443.55 SQ.FT.	134.11 SQ.M.







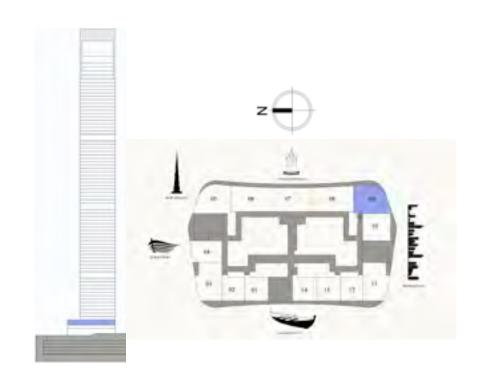




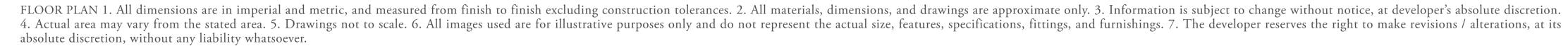
LEVEL PODIUM 2

2 BEDROOM

SUITE AREA	1188.12 SQ.FT.	110.38 SQ.M.
BALCONY AREA	146.07 SQ.FT.	13.57 SQ.M.
TOTAL AREA	1334.19 SQ.FT.	123.95 SQ.M.







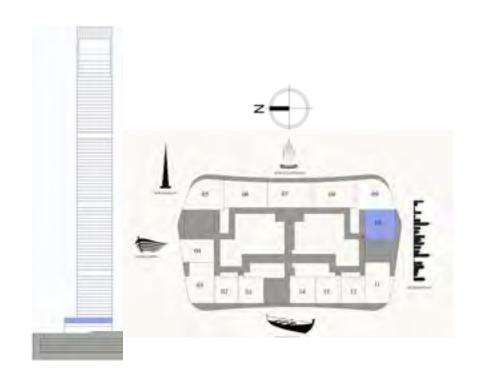




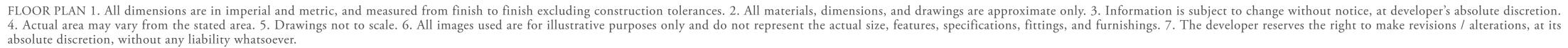
LEVEL PODIUM 2

1 BEDROOM

 SUITE AREA	915.79 SQ.FT.	85.08 SQ.M.
BALCONY AREA	127.55 SQ.FT.	11.85 SQ.M.
TOTAL AREA	1043.34 SQ.FT.	96.93 SQ.M.







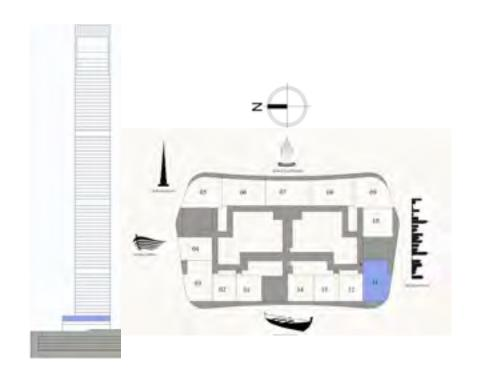




LEVEL PODIUM 2

2 BEDROOM

SUITE AREA	1162.39 SQ.FT.	107.99 SQ.M.
BALCONY AREA	165.12 SQ.FT.	15.34 SQ.M.
TOTAL AREA	1327.51 SQ.FT.	123.33 SQ.M.



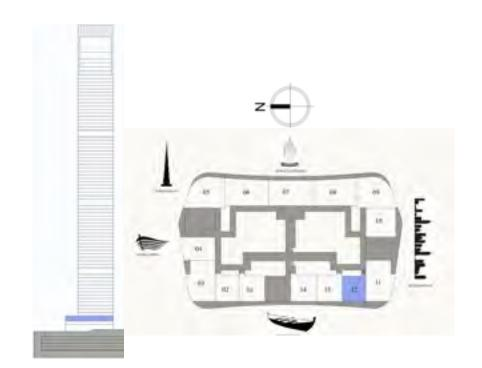




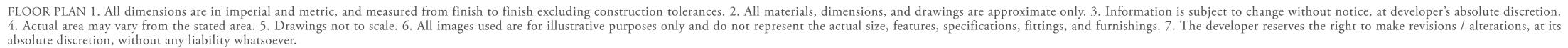
LEVEL PODIUM 2

1 BEDROOM

SUITE AREA	722.80 SQ.FT.	67.15 SQ.M.
BALCONY AREA	148.97 SQ.FT.	13.84 SQ.M.
TOTAL AREA	871.77 SQ.FT.	80.99 SQ.M.







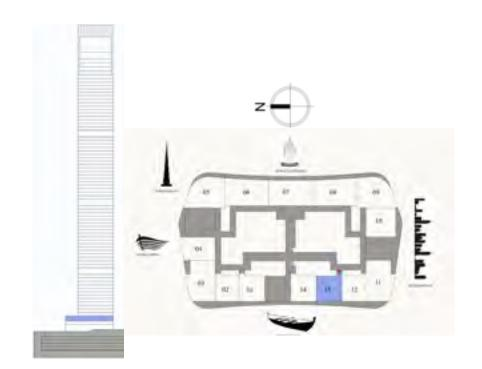





LEVEL PODIUM 2

1 BEDROOM

SUITE AREA	710.20 SQ.FT.	65.98 SQ.M.
BALCONY AREA	111.19 SQ.FT.	10.33 SQ.M.
TOTAL AREA	821.39 SQ.FT.	76.31 SQ.M.







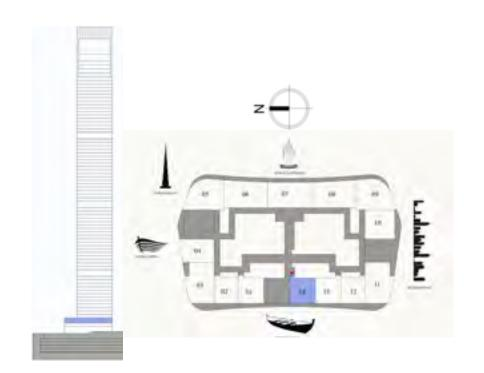





LEVEL PODIUM 2

1 BEDROOM

SUITE AREA	715.69 SQ.FT.	66.49 SQ.M.
BALCONY AREA	87.40 SQ.FT.	8.12 SQ.M.
TOTAL AREA	803.09 SQ.FT.	74.61 SQ.M.







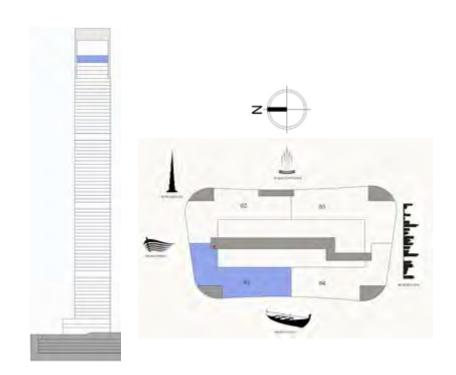


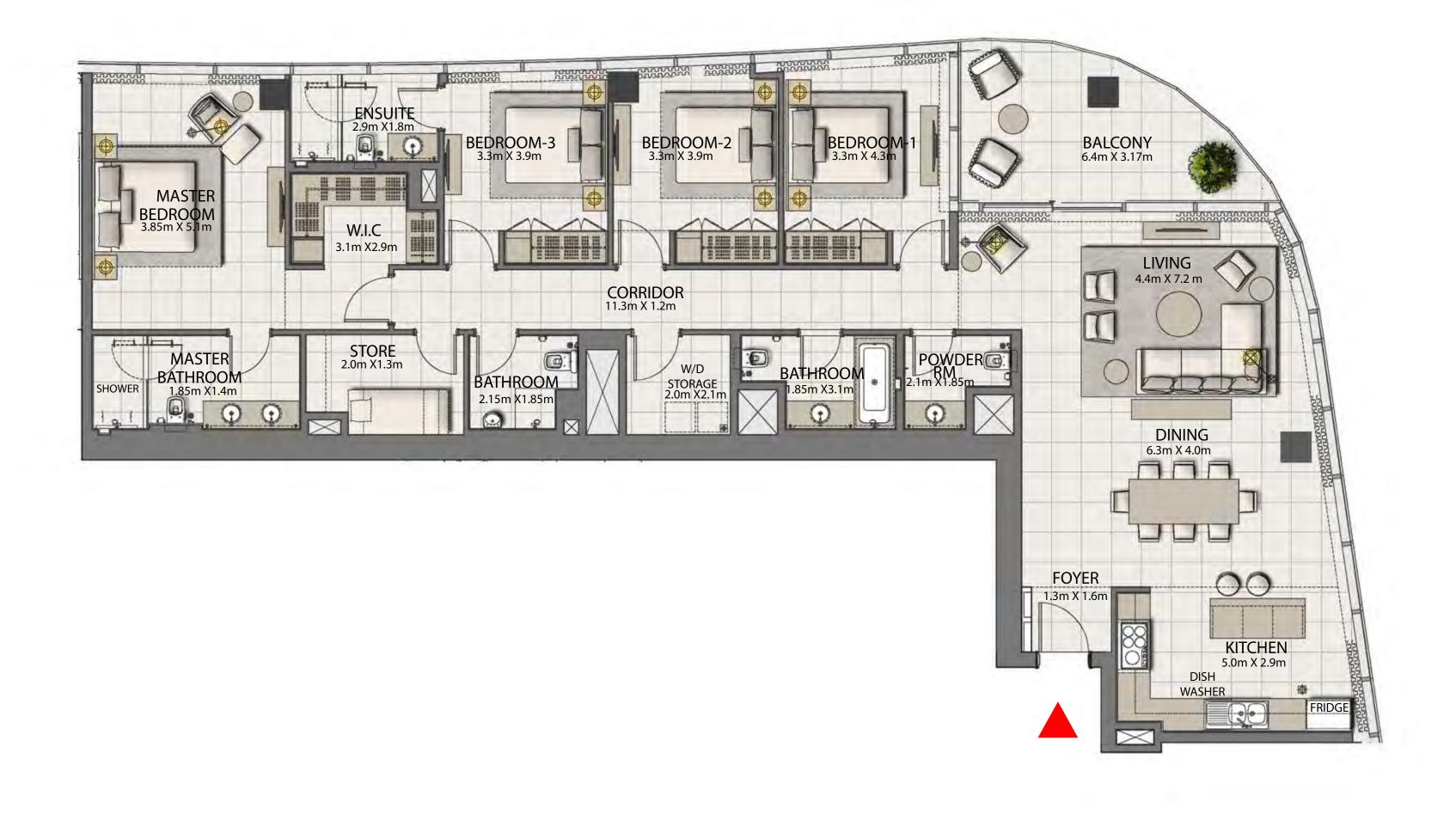


LEVEL PENTHOUSE

4 BEDROOM

SUITE AREA	2175.08 SQ.FT.	202.07 SQ.M.
BALCONY AREA	173.52 SQ.FT.	16.12 SQ.M.
TOTAL AREA	2348.60 SQ.FT.	218.19 SQ.M.



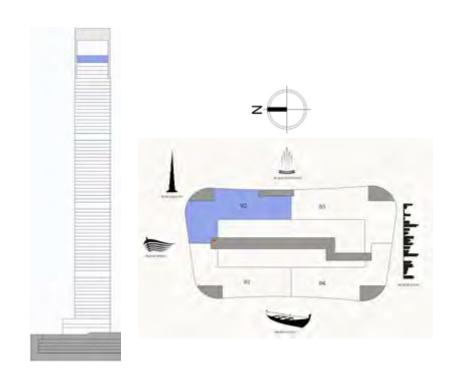




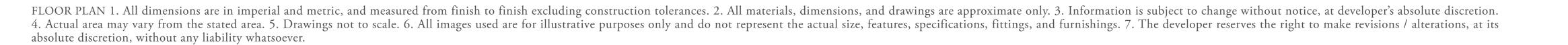
LEVEL PENTHOUSE

4 BEDROOM

SUITE AREA	2257.19 SQ.FT.	209.70 SQ.M.
BALCONY AREA	330.00 SQ.FT.	30.70 SQ.M.
TOTAL AREA	2587.64 SQ.FT.	240.40 SQ.M.







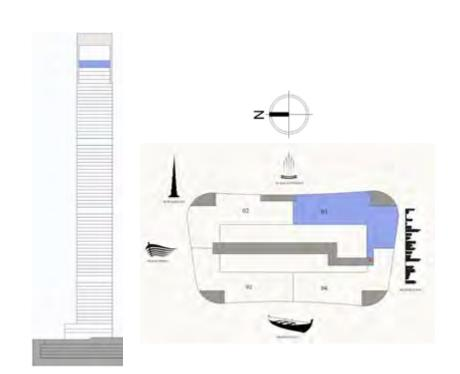


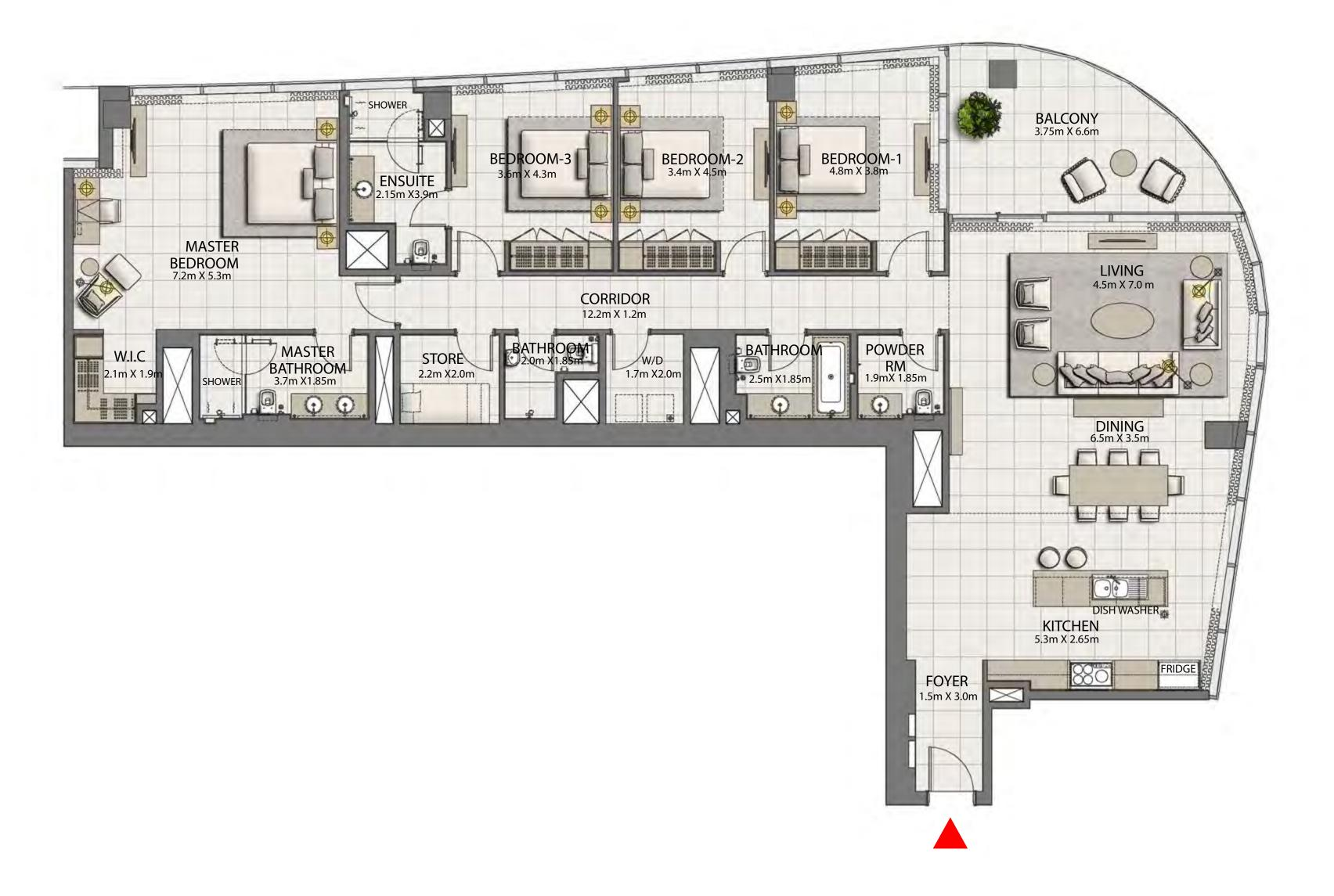


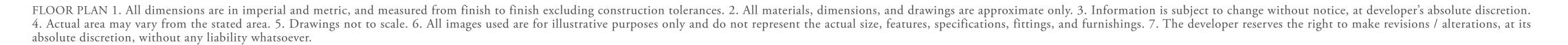
LEVEL PENTHOUSE

4 BEDROOM

SUITE AREA	2481.94 SQ.FT.	230.58 SQ.M.
BALCONY AREA	206.00 SQ.FT.	19.13 SQ.M.
TOTAL AREA	2687.85 SQ.FT.	249.71 SQ.M.











LEVEL PENTHOUSE

4 BEDROOM

SUITE AREA	2112.74 SQ.FT.	196.28 SQ.M.
BALCONY AREA	206.00 SQ.FT.	19.11 SQ.M.
TOTAL AREA	2318.44 SQ.FT.	215.39 SQ.M.

